

## ATTACHMENTS

Ordinary Council Meeting 26 February 2019

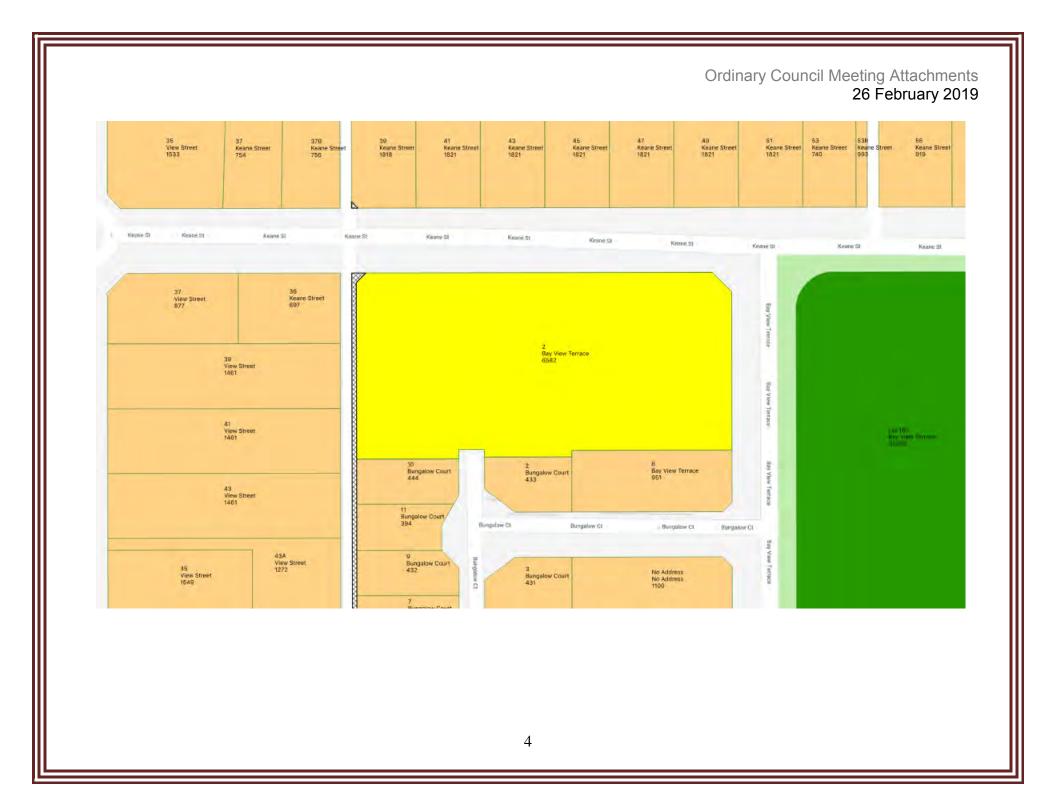
### TABLE OF CONTENTS

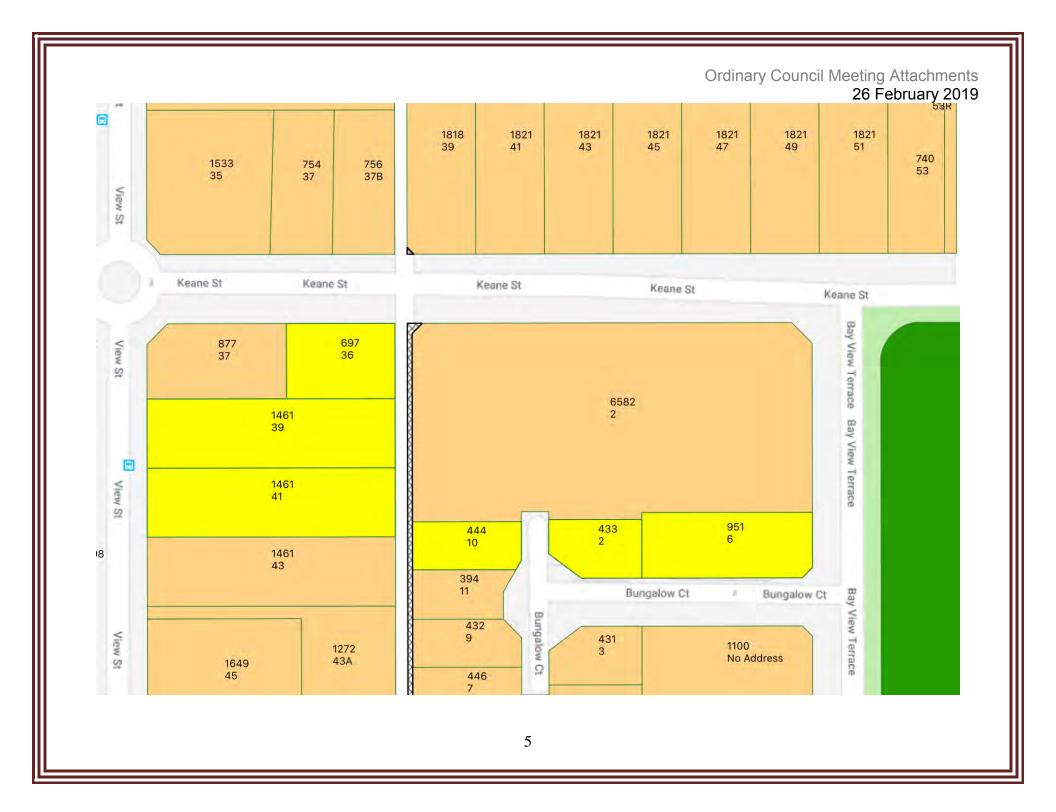
| SUBJE   | ECT HEADING                         | PAGE |
|---------|-------------------------------------|------|
| 8.1.1   | 2 Bayview Terrace, Peppermint Grove | 3    |
| 8.1.2   | 40 Leake Street, Peppermint Grove   | 20   |
| 8.5.1 – | Financial Report – December 2018    | 31   |
| 8.5.2 – | Finance Report – January 2019       | 40   |
| 8.5.3 – | Account Paid – December 2018        | 48   |
| 8.5.4 – | Accounts Paid – January 2019        | 62   |
| 8.5.5 – | Matters for Information and Noting  | 77   |
| 8.6.1 – | Compliance Audit Return 2018        | 79   |




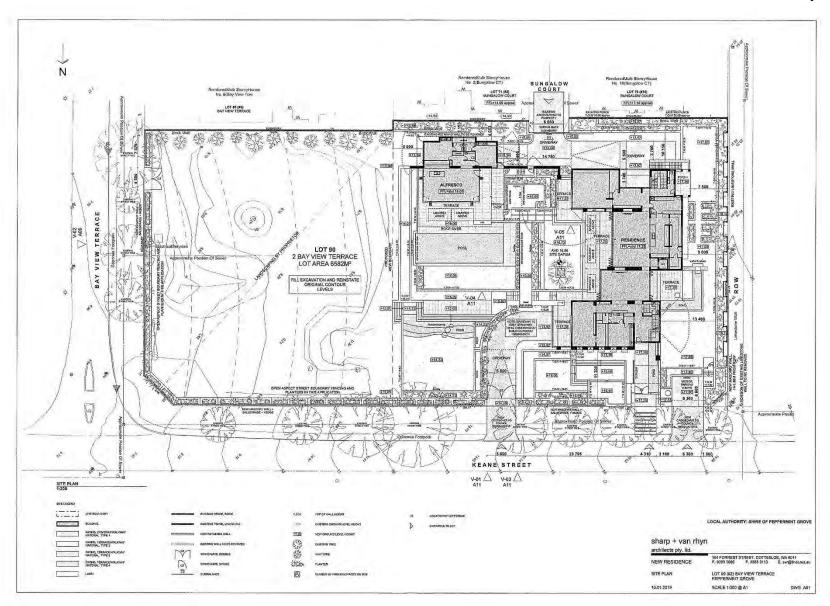
### **Ordinary Council Meeting**

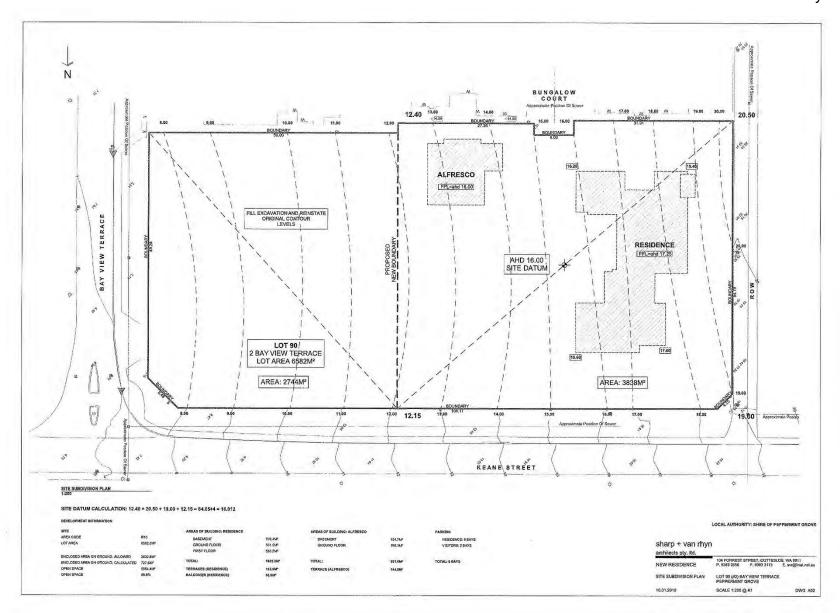
8.1.1 2 Bayview Terrace, Peppermint Grove

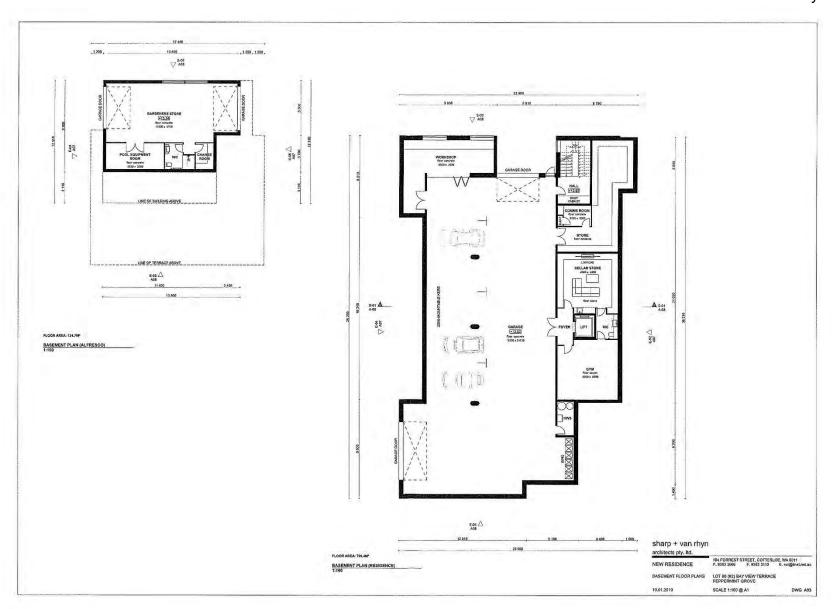


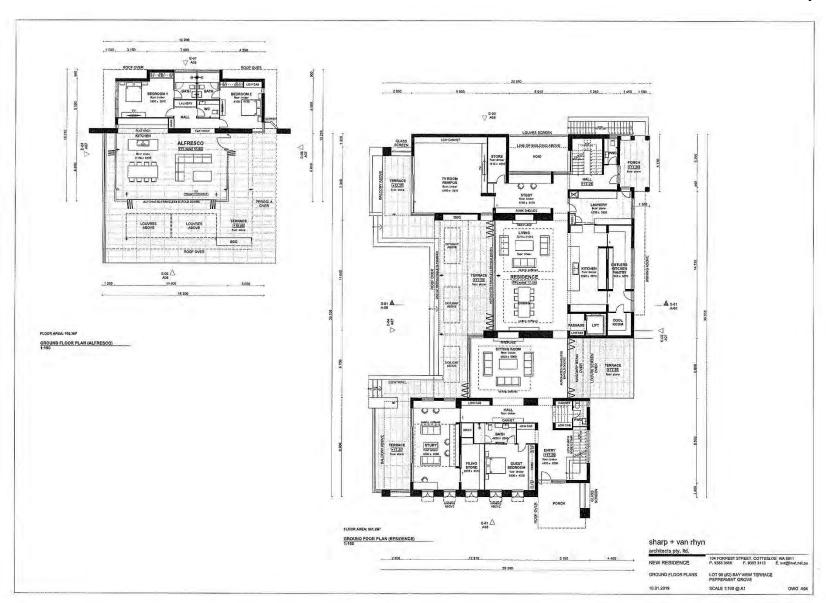


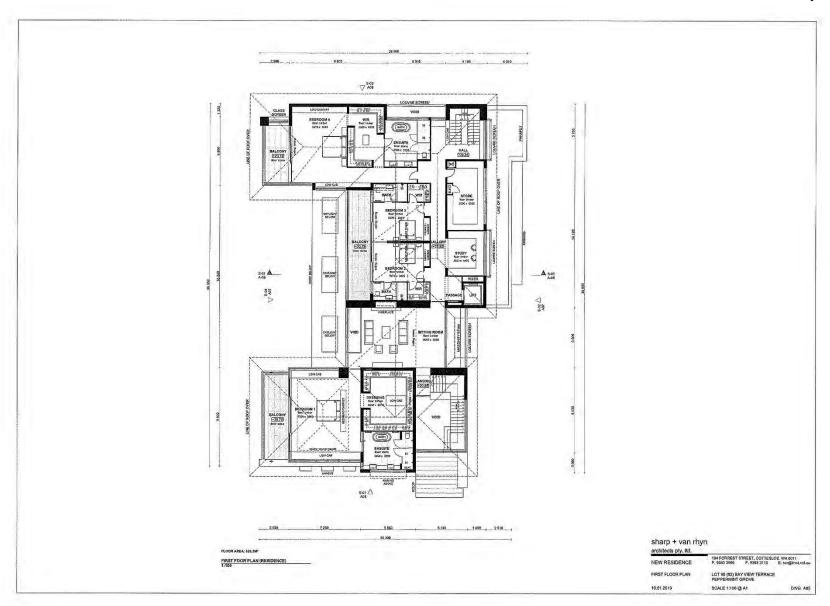


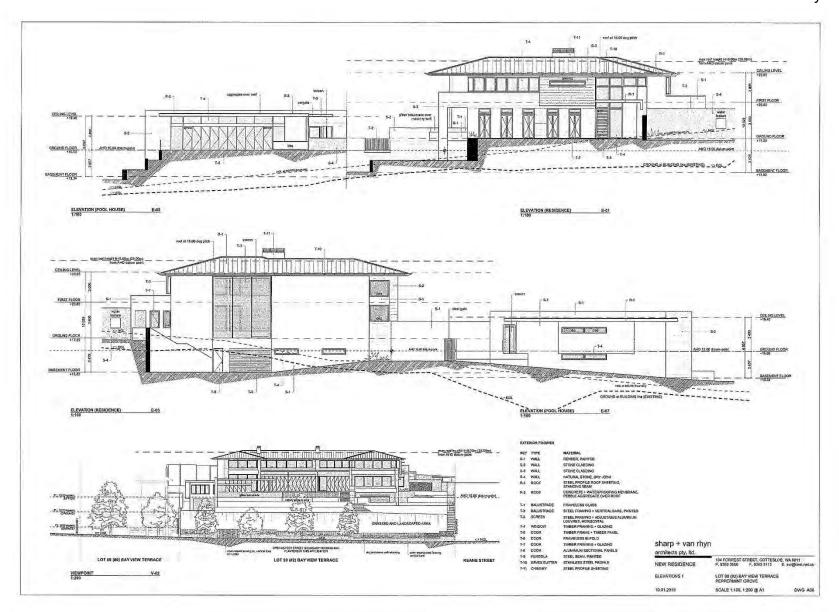


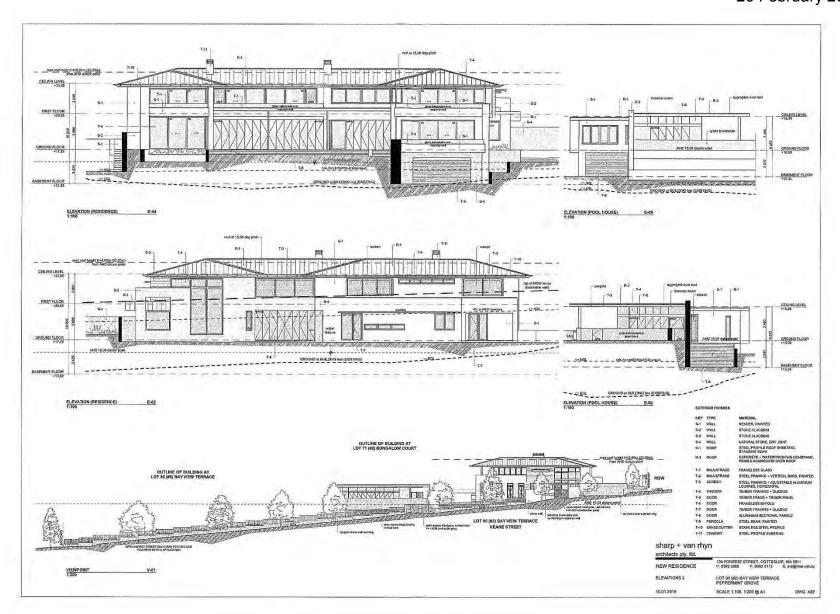


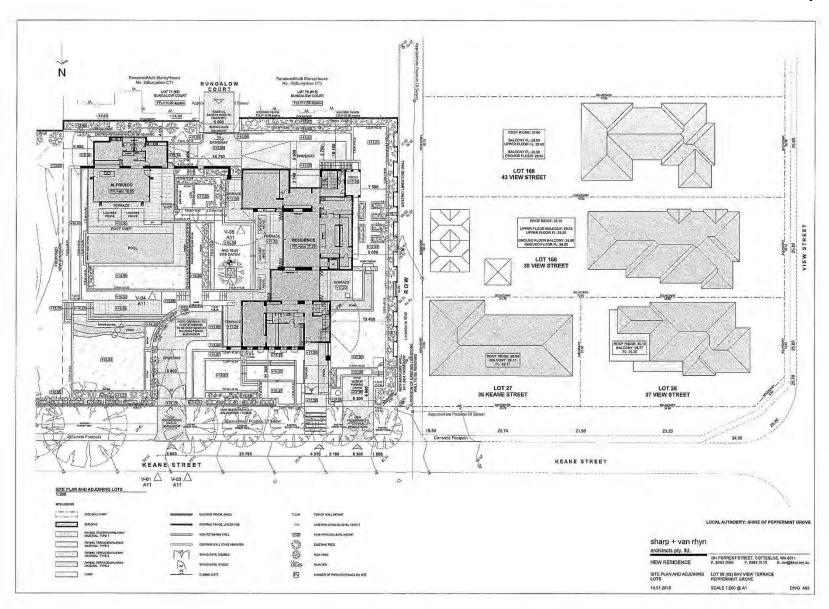


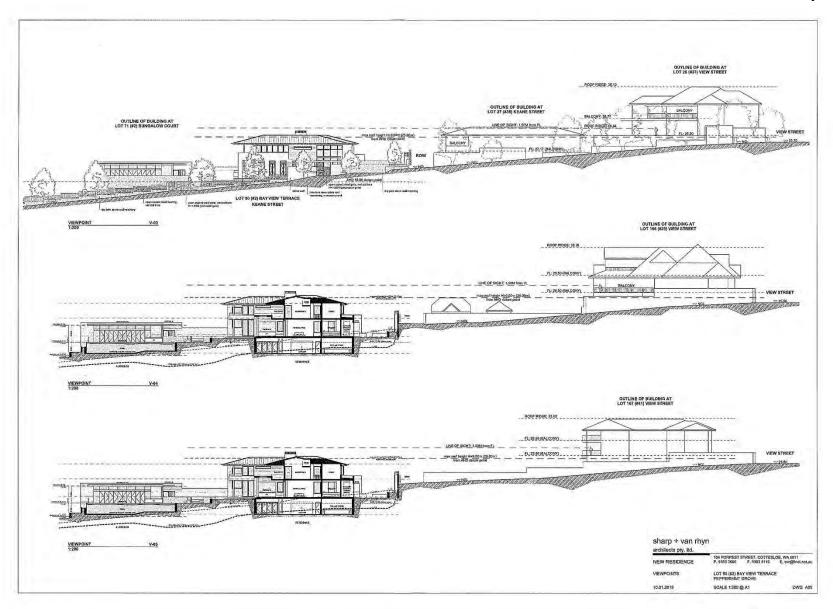


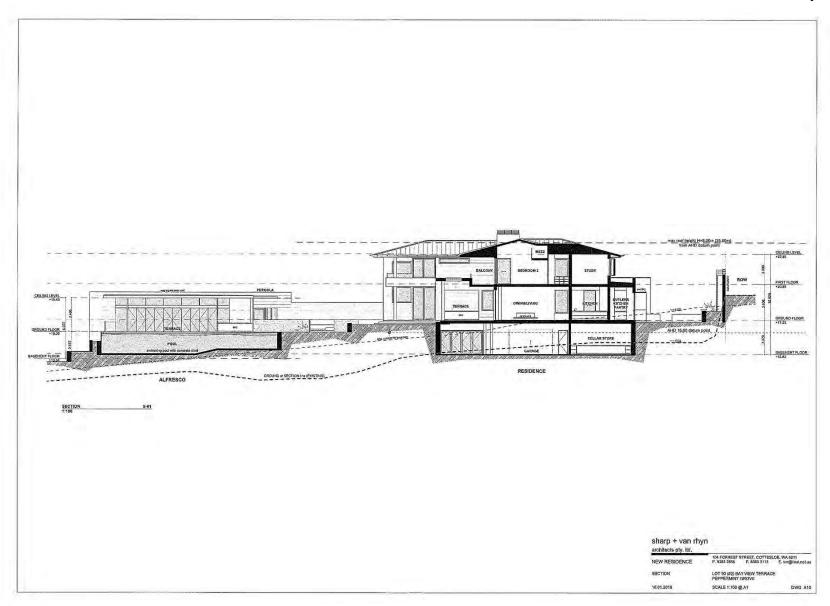


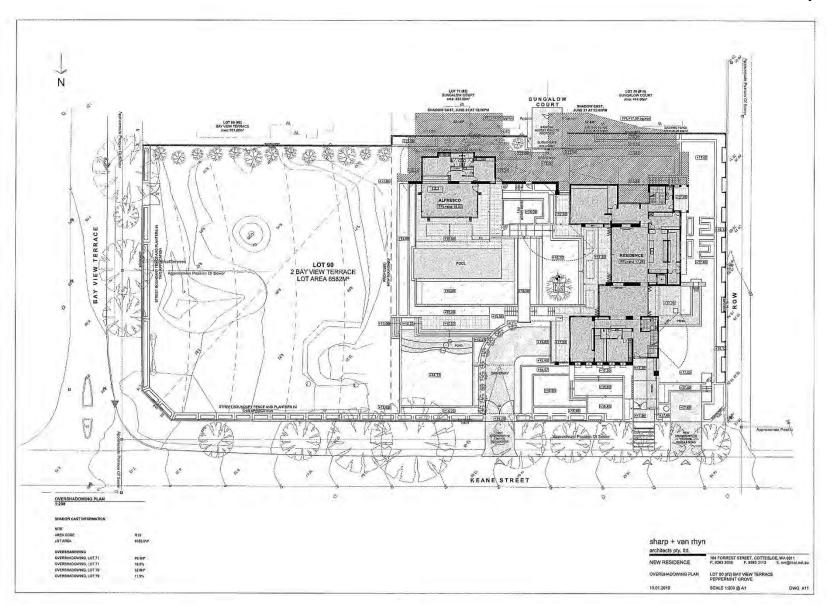


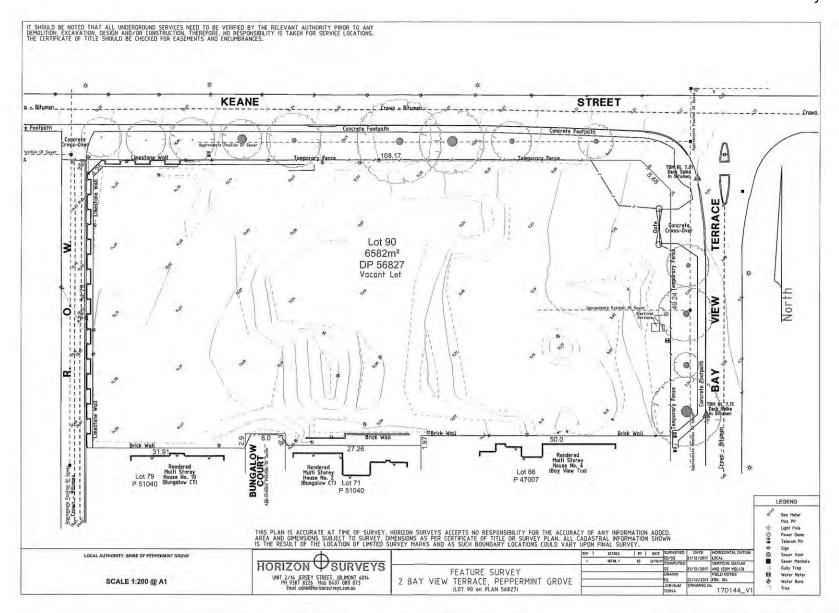











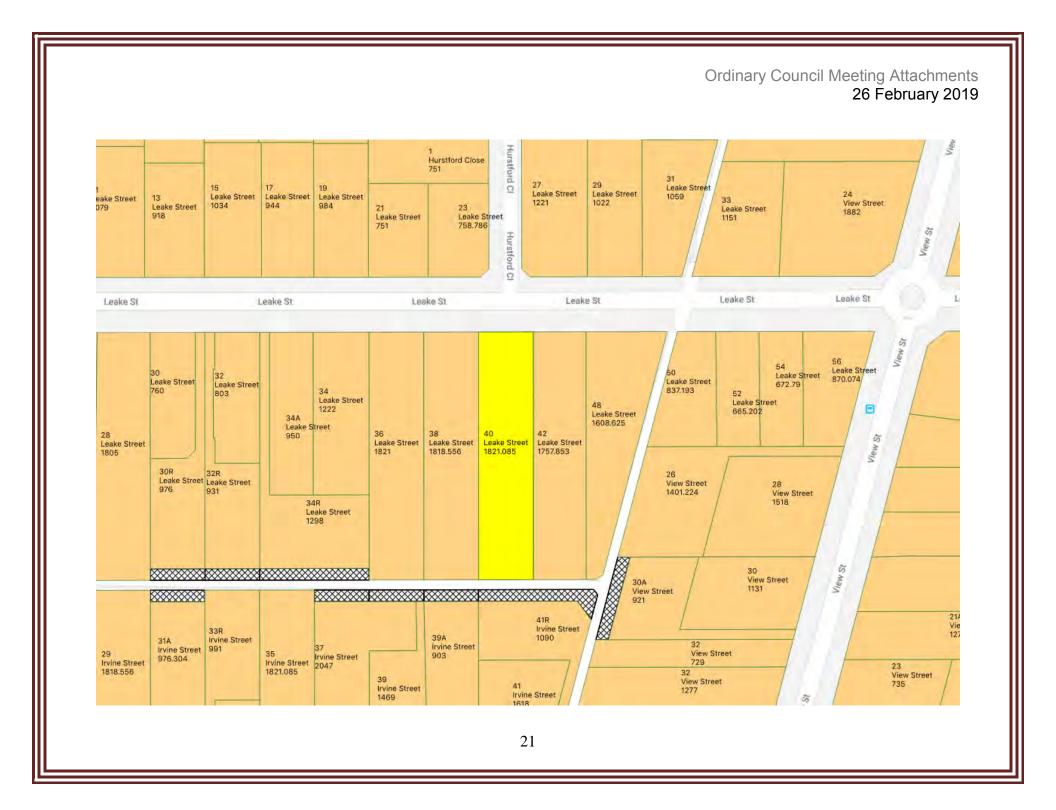


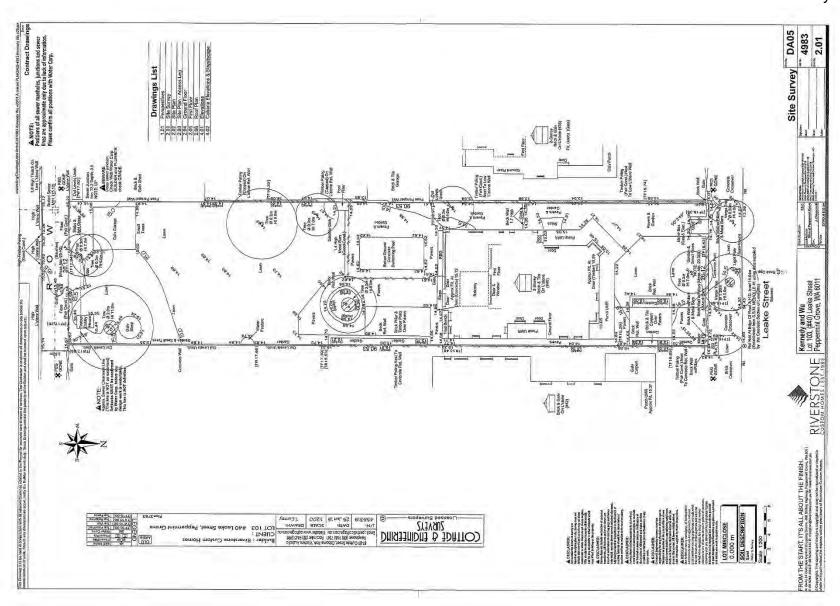


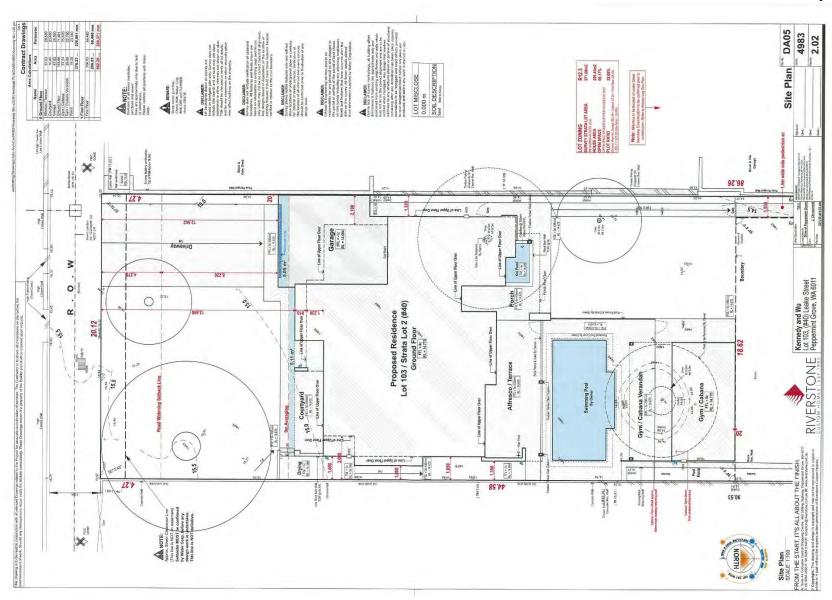


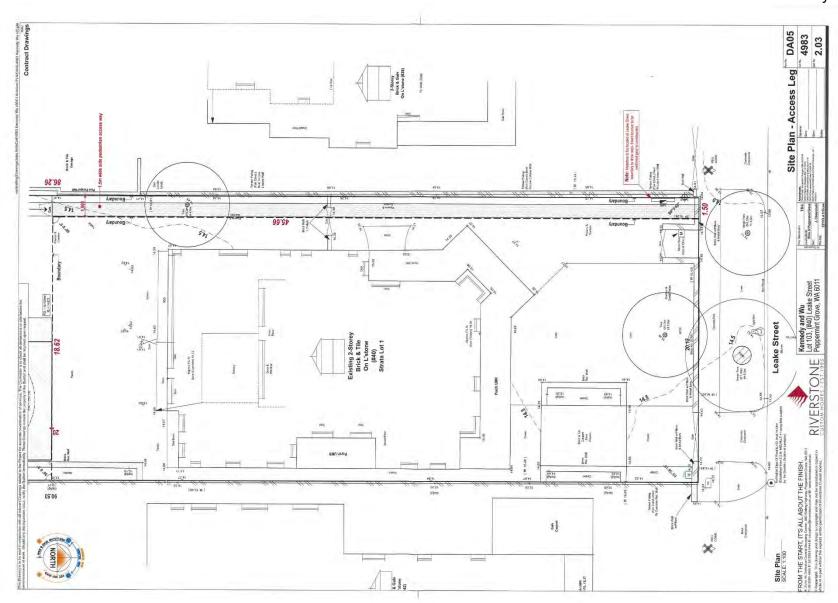
### **Ordinary Council Meeting**

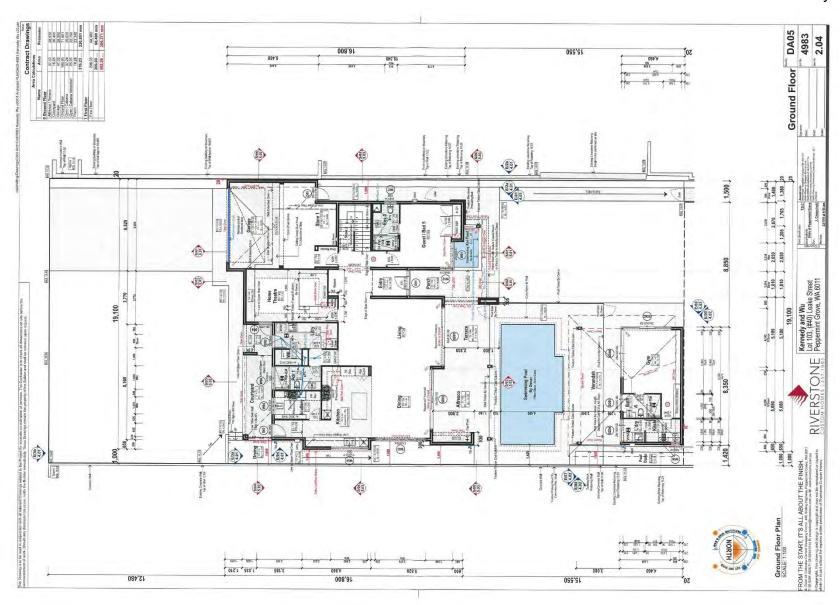
8.1.2 40 Leake Street, Peppermint Grove

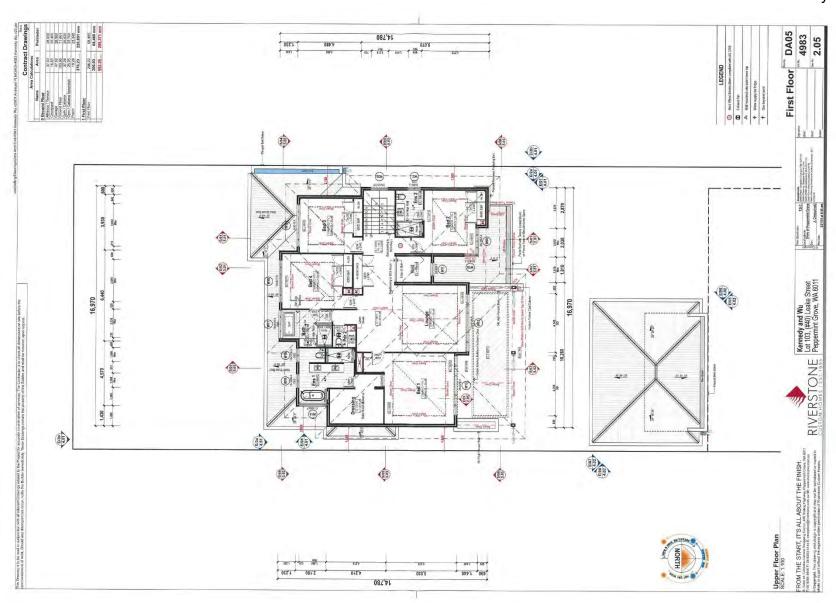




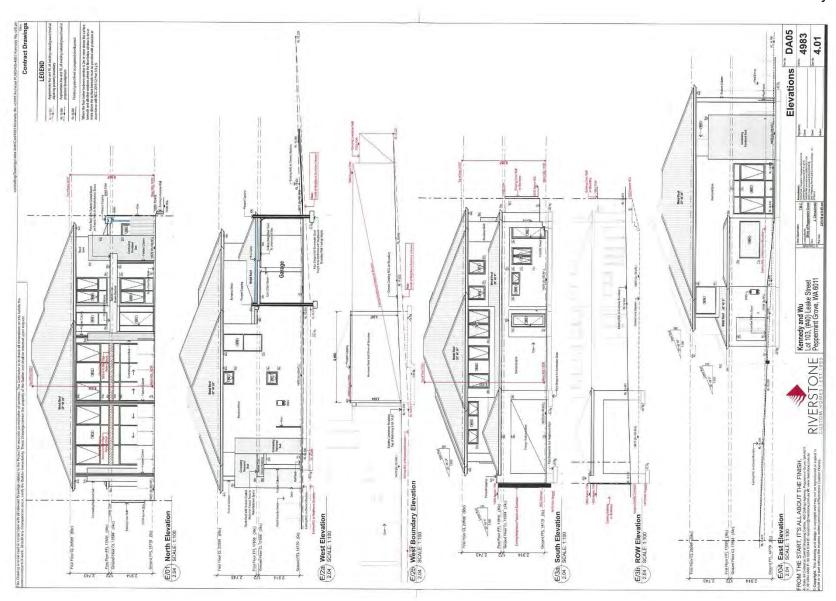


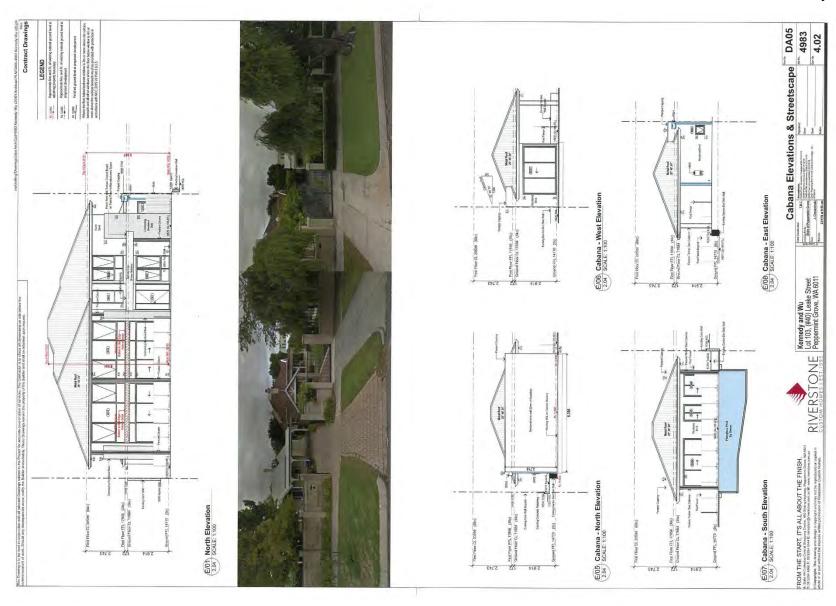






# Ordinary Council Meeting Attachments 26 February 2019 Contract Drawings Contract Dra Roof Plan | 10% DA05 | 10% 4983 | 10% 2.06 RIVERSTONE Lot 103, (#40) Leake Street Lot 103, (#40) Leak 959 27







### **Ordinary Council Meeting**

8.5.1 – Financial Report – December 2018

### SHIRE OF PEPPERMINT GROVE Statement of Financial Activity

for the period 1 July 2018 to 31 December 2018

|  | ADOPTED<br>BUDGET<br>2018/19 | REVISED<br>BUDGET<br>2018/19            | YTD BUDGET<br>2018/19 | YTD ACTUAL<br>2018/19 | VARIANCE \$ Actual v YTD Budget | VARIANCE % Actual v YTD Budget | FORECAST<br>ACTUAL<br>2018/19 |
|--|------------------------------|---|-----------------------|-----------------------|---------------------------------|--------------------------------|-------------------------------|
| Operating Revenue  |                              |   |                       |                       |                                 |                                |                               |
| FEES & CHARGES   | 229,165                      | 213,165                                 | 146,583               | 146,336               | (247)                           | 0%                             | 213,169                       |
| GRANTS & SUBSIDIES   | 117,282                      | 133,311                                 | 114,175               | 217,975               | 103,800                         | 91%                            | 236,611                       |
| CONTRIBUTIONS, REIMBURSEMENTS  | 1,260,046                    | 1,281,694                               | 944,962               | 945,228               | 266                             | 0%                             | 1,281,694                     |
| INTEREST ON INVESTMENTS  | 53,000                       | 53,000                                  | 26,500                | 29,507                | 3,007                           | 11%                            | 53,000                        |
| OTHER REVENUE  | 11,250                       | 14,250                                  | 13,000                | 13,624                | 624                             | 5%                             | 14,250                        |
| PROFIT ON SALE OF ASSETS   | 0                            | 0                                       | 0                     | 0                     | 0                               | 2.5                            |                               |
| The first state of the state of | 1,670,743                    | 1,695,420                               | 1,245,220             | 1,352,670             | 107,451                         | 9%                             | 1,798,720                     |
| Operating Expenses   |                              | -,,,,,,,,,,,,,,,,,,,,,,,,,,,,,,,,,,,,,, |                       |                       | 2077.00                         |                                | 2// 20// 20                   |
| EMPLOYEE COSTS   | (2,241,641)                  | (2,275,989)                             | (1,137,995)           | (1,134,323)           | 3,672                           | 0%                             | (2,275,989)                   |
| MATERIALS & CONTRACTS  | (1,853,519)                  | (1,909,669)                             | (954,835)             | (895,090)             | 59,744                          | -6%                            | (1,909,669)                   |
| PUBLIC UTILITIES   | (130,043)                    | (130,043)                               | (65,022)              | (53,260)              | 11,762                          | -18%                           | (130,043)                     |
| DEPRECIATION   | (386,563)                    | (386,563)                               | (193,282)             | (193,282)             | 11,702                          | 0%                             | (386,563                      |
| INTEREST EXPENSES  | (61,030)                     | (61,030)                                | (28,085)              | (28,085)              | 0                               | 0%                             | (61,030                       |
| INSURANCES   | (94,256)                     | (94,256)                                | 0.5345.544            | 1.00                  | (53)                            | 0%                             | 1                             |
| LOSS ON SALE OF ASSETS   | (34,230)                     | (34,230)                                | (94,256)              | (94,309)              | (33)                            | .076                           | (94,256)                      |
| OTHER EXPENSES   | (77.250)                     | (77.250)                                | /20 5251              | (22.125)              | 5.450                           | 4.400                          | (co real                      |
| OTHER EXPENSES   | (77,250)                     | (77,250)                                | (38,625)              | (33,175)              | 5,450                           | -14%                           | (69,750)                      |
|  | (4,844,302)                  | (4,934,800)                             | (2,512,098)           | (2,431,523)           | 80,575                          | -3%                            | (4,927,300)                   |
| CHANGE IN NET ASSETS   | (3,173,559)                  | (3,239,380)                             | (1,266,878)           | (1,078,853)           | 188,025                         | -15%                           | (3,128,580)                   |
| Adjustments for Non-Cash (Revenue) and Expenditure   |                              |   |                       |                       |                                 |                                |                               |
| (Profit)/Loss on Asset Disposals   | ō                            | 0                                       | 0                     | 0                     | 0                               |                                |                               |
| Depreciation on Assets   | 386,563                      | 386,563                                 | 193,282               | 193,282               | 0                               | 0%                             | 386,563                       |
|  | 386,563                      | 386,563                                 | 193,282               | 193,282               | 0                               |                                | 386,563                       |
| Capital Expenditure  |                              |   |                       | 701                   |                                 |                                |                               |
| Land & Buildings   | 0                            | 0                                       | 0                     | 0                     | 0                               |                                | 0                             |
| Plant and Equipment  | (164,500)                    | (164,500)                               | (68,500)              | (65,397)              | 3,103                           | -5%                            | (164,500)                     |
| Furniture & Equipment  | 0                            | 0                                       | 0                     | 0                     | 0                               |                                | C                             |
| Infrastructure Assets - Roads  | (270,000)                    | (270,000)                               | (130,000)             | (124,791)             | 5,209                           | -4%                            | (270,000)                     |
| Infrastructure Assets - Other  | (20,000)                     | (20,000)                                | 0                     | 0                     | 0                               |                                | (226,600)                     |
| Infrastructure Assets - Footpaths  | (50,000)                     | (50,000)                                | 0                     | 0                     | 0                               |                                | (50,000)                      |
| Infrastructure Assets - Parks & Reserves   | 0                            | 0                                       | 0                     | 0                     | 0                               |                                | 0                             |
| Infrastructure Assets - Drainage   | (9,000)                      | (9,000)                                 | (9,000)               | (4,323)               | 4,677                           | -52%                           | (9,000)                       |
| and the state of t | (513,500)                    | (513,500)                               | (207,500)             | (194,511)             | 12,989                          | -6%                            | (720,100)                     |
| Capital Revenue  | 1533335                      | No. of Contract                         |                       | 1000000               |                                 | - 32                           | 0.00,000                      |
| Proceeds from Disposal of assets   | 130,000                      | 130,000                                 | 39,000                | 38,182                | (818)                           | -2%                            | 130,000                       |
| Debt Management  |                              |   |                       |                       |                                 |                                |                               |
| Repayment of Debentures  | (27,701)                     | (27,701)                                | (13,616)              | (13,616)              | 0                               | 0%                             | (27,701)                      |
| Reserves and Restricted Funds  |                              | 7.7                                     |                       |                       |                                 |                                |                               |
| Transfers to Reserves  | (200,300)                    | (200,300)                               | (10,000)              | (16,437)              | (6,437)                         | 64%                            | (200,300)                     |
| Transfers from Reserves  | 22,920                       | 22,920                                  | 0                     | -0                    | 0                               |                                | 126,220                       |
|  | (177,380)                    | (177,380)                               | (10,000)              | (16,437)              | (6,437)                         |                                | (74,080)                      |
| Net Current Assets July 1 B/Fwd  | 234,565                      | 234,565                                 | 234,565               | 234,565               | (0)                             | 0%                             | 234,565                       |
| Net Current Assets Year to Date  | 81,992                       | 16,171                                  | 2,191,857             | 2,385,125             | 193,268                         | 9%                             | 23,180                        |
|  |                              | 1 1 2 2 2 2 2 2 2                       |                       |                       |                                 |                                |                               |
| Amount Raised from Rates   | 3,223,004                    | 3,223,004                               | 3,223,004             | 3,222,513             | (492)                           | 0%                             | 3,222,513                     |

#### Notes to and forming part of the Statement of Financial Activity

for the period 1 July 2018 to 31 December 2018

#### Basis of Accounting

This financial report is a special-purpose financial report, which has been prepared in accorr with applicable Australian Accounting Standards, the Local Government Act 1995 (as ament and accompanying regulations. The report has been prepared on an accrual basis under the convention of historical cost accounting.

#### 2 Net Current Assets

#### **CURRENT ASSETS**

Cash - Unrestricted Cash - Restricted Receivables

#### **CURRENT LIABILITIES**

Sundry Creditors Leave Provisions

Less: Cash - Reserves - Restricted Add: Current Liabilities not cleared NET CURRENT ASSET POSITION

| YTD ACTUAL<br>2018/19             | C/FWD 1 July 2018               |
|-----------------------------------|---------------------------------|
| 1,687,369<br>1,228,443<br>815,697 | 327,696.<br>1,212,006<br>96,840 |
| 3,731,509                         | 1,636,542                       |
| (102,727)<br>(188,779)            | (174,757)<br>(188,779)          |
| 3,440,003                         | 1,273,006                       |
| (1,228,443)<br>173,565            | (1,212,006)<br>173,565          |
| 2,385,125                         | 234,565                         |

#### Notes to and forming part of the Statement of Financial Activity

for the period 1 July 2018 to 31 December 2018

#### 3 Reserves

| (a) | Roads Reserve                          |
|-----|--|
|     | To be used for                         |
|     | Opening Balance                        |
|     | Amount Set Aside / Transfer to Reserve |
|     | Amount Used / Transfer from Reserve    |
|     | Interest Received                      |

## (b) Library Infrastructure Reserve To be used for Opening Balance Amount Set Aside / Transfer to Reserve Amount Used / Transfer from Reserve Interest Received

## (c) Staff Leave reserve To be used for Opening Balance Amount Set Aside / Transfer to Reserve Amount Used / Transfer from Reserve Interest Received

## (d) Infrastructure/Bld Mtce Reserve To be used for Opening Balance Amount Set Aside / Transfer to Reserve Amount Used / Transfer from Reserve Interest Received

## (e) Plant Reserve To be used for Opening Balance Amount Set Aside/Transfer to Reserve Amount Used/Transfer from Reserve Interest Received

## (f) Legal Costs Reserve To be used for Opening Balance Amount Set Aside/Transfer to Reserve: Amount Used/Transfer from Reserve Interest Received

## (g) Information Technology Reserve To be used for Opening Balance Amount Set Aside/Transfer to Reserve Amount Used/Transfer from Reserve Interest Received

| YTD ACTUAL       | BUDGET            |
|------------------|-------------------|
| 2018/19          | 2018/19           |
|                  |                   |
| 375,365          | 375,365           |
| 0                |                   |
| 0                | 0                 |
| 5,091<br>380,456 | 9,384<br>384,749  |
| 380,430          | 304,743           |
| 10,668           | 10,668            |
| 0                | O                 |
| 0                | 0                 |
| 145              | 267               |
| 10,813           | 10,935            |
| 144,512          | 144,512           |
| 0                | 0                 |
| 0                | (22,920)          |
| 1,960            | 3,613             |
| 146,472          | 125,205           |
| 3.7              |                   |
| 550,537          | 550,537           |
| 0                | 0                 |
| 7 455            | 13.703            |
| 7,466<br>558,003 | 13,763<br>564,300 |
| 550,005          | 304,300           |
| 20,000           | 0                 |
| 0                | 20,000            |
| O                | 0                 |
| 271              | 500               |
| 20,271           | 20,500            |
| 85,000           | 85,000            |
| 0                | 150,000           |
| 0                | 0                 |
| 1,153            | 2,125             |
| 86,153           | 237,125           |
| 23,056           | 23,066            |
| 25,000           | 25,000            |
| 0                | 0                 |
| 313              | 577               |
| 23,379           | 23,643            |

#### Notes to and forming part of the Statement of Financial Activity

for the period 1 July 2018 to 31 December 2018

#### 3 Reserves

(h) Arts & Culture Reserve
To be used for
Opening Balance
Amount Set Aside/Transfer to Reserve
Amount Used/Transfer from Reserve
Interest Received

**Total Cash Backed Reserves** 

| 2018/19   | BUDGET<br>2018/19 |  |  |
|-----------|-------------------|--|--|
| 2,858     | 2,858             |  |  |
| 0         | 20,000            |  |  |
| 0         | 0                 |  |  |
| 39        | 71                |  |  |
| 2,897     | 22,929            |  |  |
| 1,228,443 | 1,389,386         |  |  |

|                                    | YTD ACTUAL<br>2018/19 | BUDGET<br>2018/19 |
|------------------------------------|-----------------------|-------------------|
| Summary of Transfers To and (From) | 1                     | 1                 |
| Cash Backed Reserves               |                       |                   |
| Transfers to Reserves              |                       |                   |
| Roads Reserve                      | 5,091                 | 9,384             |
| Library Infrastructure Reserve     | 145                   | 267               |
| Staff Leave reserve                | 1,960                 | 3,613             |
| Infrastructure/Bld Mtce Reserve    | 7,466                 | 13,763            |
| Plant Reserve                      | 271                   | 20,500            |
| Legal Costs Reserve                | 1,153                 | 152,125           |
| Information Technology Reserve     | 313                   | 577               |
| Arts & Culture Reserve             | 39                    | 20,071            |
|                                    | 16,437                | 220,300           |
| Transfers from Reserves            |                       |                   |
| Roads Reserve                      | 0                     | C                 |
| Library Infrastructure Reserve     | 0                     |                   |
| Staff Leave reserve                | 0                     | (22,920)          |
| Infrastructure/Bld Mtce Reserve    | 0                     | C                 |
| Plant Reserve                      | 0                     | C                 |
| Legal Costs Reserve                | 0                     | O                 |
| IT Reserve                         | 0                     | 0                 |
| Arts & Culture Reserve             | 0                     | 0                 |
|                                    | 0                     | (22,920)          |
| Total Transfer to/(from) Reserves  | 16,437                | 197,380           |

All of the above reserve accounts are supported by money held in financial institution

### SHIRE OF PEPPERMINT GROVE Notes to and forming part of the Statement of Financial Activity

for the period 1 July 2018 to 31 December 2018

#### 4 Cash and Investments

|                              | BALANCE<br>2018/19 | MOVEMENT  | BALANCE<br>2018/19 |
|------------------------------|--------------------|-----------|--------------------|
| Restricted Cash Investments  |                    | 10000     |                    |
| Library Projects Reserve     | 10,668.00          | 144.67    | 10,812.67          |
| Infrastructure/Building Mtce | 550,537.00         | 7,466.27  | 558,003.27         |
| Plant Reserve                | 20,000.00          | 271.24    | 20,271.24          |
| IT Reserve                   | 23,066.00          | 312.81    | 23,378.81          |
| Road Works reserve           | 375,365.00         | 5,090.63  | 380,455.63         |
| Staff Leave Reserve          | 144,512.00         | 1,959.84  | 146,471.84         |
| Arts/Culture Reserve         | 2,858.00           | 38.77     | 2,896.77           |
| Legal Costs Reserve          | 85,000.00          | 1,152.77  | 86,152.77          |
| Total Reserves               | 1,212,006.00       | 16,437.00 | 1,228,443.00       |

#### **Unrestricted Cash/Investments**

Municipal Fund Petty Cash Term Deposit Municipal

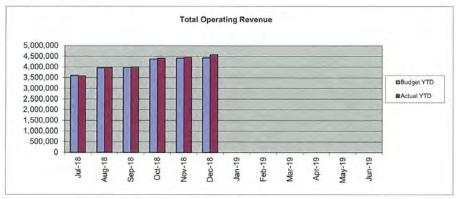
| 326,895.99 | 252,576.64   | 579,472.63   |
|------------|--------------|--------------|
| 800.00     |              | 800.00       |
| 0.00       | 1,107,096.44 | 1,107,096.44 |
| 327,695,99 | 1.359.673.08 | 1.687.369.07 |

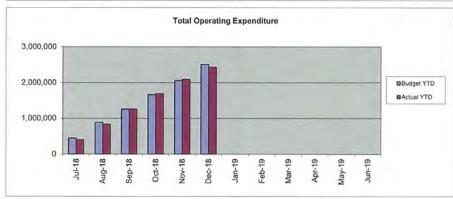
| Fund and<br>TD Number         | Amount<br>Invested | Start<br>Date | Maturity<br>Date | Term<br>(Days) | Interest<br>Rate % | Expected<br>Interest |
|-------------------------------|--------------------|---------------|------------------|----------------|--------------------|----------------------|
| Reserves                      | 1,228,443.24       | 24/12/2018    | 25/03/2019       | 91             | 2.65%              | 8,116.14             |
| Reserves Interest Receivable  |                    |               |                  |                |                    | 8,116.14             |
| Municipal 1                   | 503,205.48         | 26/11/2018    | 25/02/2019       | 91             | 2.68%              | 3,362.24             |
| Municipal 2                   | 603,890.96         | 10/12/2018    | 11/03/2019       | 91             | 2.71%              | 4,080.15             |
| Municipal Interest Receivable |                    |               |                  |                | E                  | 7,442.39             |

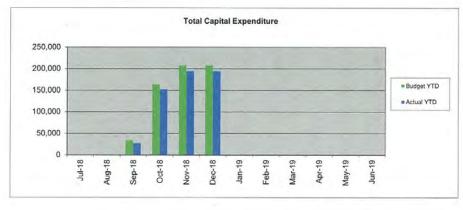
#### Notes to and forming part of the Statement of Financial Activity

for the period 1 July 2018 to 31 December 2018

#### 5 Revenues and Expenditures







CAPITAL EXPENDITURE 2018/19 (as at 31 DECEMBER 2018)

3,869

|                          |                                 | EXPENDITURE       | ITURE             | So                | SOURCE OF FUNDS - BUDGET | JNDS-BUD            | GET               | 80                | SOURCE OF FUNDS -ACTUAL | NDS -ACTU           |
|--------------------------|---------------------------------|-------------------|-------------------|-------------------|--------------------------|---------------------|-------------------|-------------------|-------------------------|---------------------|
| Proposed Date of Project | Description                     | 2018/19<br>Budget | 2018/19<br>Actual | 2018/19<br>Grants | 2018/19<br>Trade-In      | 2018/19<br>Reserves | 2018/19<br>Muni.* | 2018/19<br>Grants | 2018/19<br>Trade-In     | 2018/19<br>Reserves |
| November 2018            | FORD RANGER                     | 43,500            | 42,051            |                   | 39,000                   |                     | 4,500             |                   | 38,182                  |                     |
| November 2018            | TOYOTA HILUX                    | 33,000            | 0                 |                   | 31,000                   |                     | 2,000             |                   |                         |                     |
| January 2019             | SKODA OCTAVIA                   | 30,000            | 0                 |                   | 27,000                   |                     | 3,000             |                   |                         |                     |
| April 2019               | TOYOTA HILUX                    | 33,000            | 0                 |                   | 31,000                   |                     | 2,000             |                   |                         |                     |
| August 2018              | KUBOTA/TRACTOR/MOWER/B'HOE      | 25,000            | 23,346            |                   | 2,000                    |                     | 23,000            |                   |                         |                     |
| TOTAL PLANT & EQUIPMENT  | INT                             | 164,500           | 65,397            | 0                 | 130,000                  | 0                   | 34,500            | 0                 | 38,182                  | 0                   |
| August 2018              | SUMP FENCE                      | 000'6             | 4,323             |                   |                          |                     | 9,000             |                   |                         |                     |
| TOTAL DRAINAGE INFRASTRI | TRUCTURE                        | 000'6             | 4,323             | 0                 | 0                        | 0                   | 00006             | 0                 | 0                       | 0                   |
| October 2018             | THE ESPLANADE (KEANE TO IRVINE) | 130,000           | 124,791           | 80,867            |                          |                     | 49,133            | 80,867            |                         |                     |
| May 2019                 | HOBBS PLACE                     | 120,000           | 0                 |                   |                          |                     | 120,000           |                   |                         |                     |
| May 2019                 | KERBING                         | 20,000            | 0                 |                   |                          |                     | 20,000            |                   |                         |                     |
| TOTAL ROADS              |                                 | 270,000           | 124,791           | 80,867            | 0                        | 0                   | 189,133           | 80,867            | 0                       | 0                   |
| May 2019                 | FOOTPATHS                       | 50,000            | 0                 |                   |                          |                     | 50,000            |                   |                         |                     |
| TOTAL FOOTPATHS          |                                 | 50,000            | 0                 | 0                 | 0                        | 0                   | 20,000            | 0                 | 0                       | 0                   |
| November 2018            | DEPOT FENCE                     | 20,000            | 0                 |                   |                          |                     |                   |                   |                         |                     |
| TOTAL OTHER INFRASTRUCT  | CTURE                           | 20,000            | 0                 | 0                 | 0                        | 0                   | 0                 | 0                 | 0                       | 0                   |
| Grand Total              |                                 | 513,500           | 194,511           | 80,867            | 130,000                  | 0                   | 282,633           | 80,867            | 38,182                  | 0                   |
|                          |                                 |                   |                   |                   | 493                      | 493,500             |                   |                   | 194,511                 | 511                 |
| RENEWAL CAPEX            |                                 | 484,500           | 190,188           |                   |                          |                     |                   |                   |                         |                     |
| NEW CAPEX                |                                 | 29,000            | 4,323             |                   |                          |                     |                   |                   |                         |                     |
| Grand Total              |                                 | 513.500           | 194,511           |                   |                          |                     |                   |                   |                         |                     |

43,924

| Renewal CAPEX net of grants/trade-ins | 273,633 | 71,139          |
|---------------------------------------|---------|-----------------|
| Estimated depreciation expenses       | 386,563 | 386,563 386,563 |
| Asset Sustainability Ratio            | 0.71    | 0.18            |



# **Ordinary Council Meeting**

8.5.2 - Finance Report - January 2019

# SHIRE OF PEPPERMINT GROVE Statement of Financial Activity

for the period 1 July 2018 to 31 January 2019

|  | ADOPTED<br>BUDGET<br>2018/19 | REVISED<br>BUDGET<br>2018/19 | YTD BUDGET<br>2018/19 | YTD ACTUAL<br>2018/19 | VARIANCE \$ Actual v YTD Budget | VARIANCE % Actual v YTD Budget | FORECAST<br>ACTUAL<br>2018/19 |
|--|------------------------------|------------------------------|-----------------------|-----------------------|---------------------------------|--------------------------------|-------------------------------|
| Operating Revenue                        | 1                            |                              | - n - 1               |                       | 7.1                             | -                              |                               |
| FEES & CHARGES                           | 229,165                      | 213,165                      | 164,346               | 169,045               | 4,699                           | 3%                             | 213,165                       |
| GRANTS & SUBSIDIES                       | 117,282                      | 133,311                      | 114,175               | 217,975               | 103,800                         | 91%                            | 236,611                       |
| CONTRIBUTIONS, REIMBURSEMENTS            | 1,260,046                    | 1,281,694                    | 945,044               | 946,918               | 1,874                           | 0%                             | 1,281,694                     |
| INTEREST ON INVESTMENTS                  | 53,000                       | 53,000                       | 30,917                | 30,296                | (620)                           | -2%                            | 53,000                        |
| OTHER REVENUE                            | 11,250                       | 14,250                       | 13,000                | 14,215                | 1,215                           | 9%                             | 14,250                        |
| PROFIT ON SALE OF ASSETS                 | 0                            | 0                            | 0                     | 0                     | 0                               |                                | C                             |
|  | 1,670,743                    | 1,695,420                    | 1,267,482             | 1,378,450             | 110,968                         | 9%                             | 1,798,720                     |
| Operating Expenses                       |                              |                              |                       |                       |                                 |                                |                               |
| EMPLOYEE COSTS                           | (2,241,641)                  | (2,275,989)                  | (1,400,609)           | (1,409,487)           | (8,879)                         | 1%                             | (2,275,989)                   |
| MATERIALS & CONTRACTS                    | (1,853,519)                  | (1,909,669)                  | (1,113,974)           | (1,048,618)           | 65,356                          | -6%                            | (1,909,669)                   |
| PUBLIC UTILITIES                         | (130,043)                    | (130,043)                    | (75,858)              | (66,602)              | 9,256                           | -12%                           | (130,043)                     |
| DEPRECIATION                             | (386,563)                    | (386,563)                    | (225,495)             | (225,495)             | 0                               | 0%                             | (386,563)                     |
| INTEREST EXPENSES                        | (61,030)                     | (61,030)                     | (30,863)              | (30,863)              | 0                               | 0%                             | (61,030)                      |
| INSURANCES                               | (94,256)                     | (94,256)                     | (94,256)              | (94,309)              | (53)                            | 0%                             | (94,256)                      |
| LOSS ON SALE OF ASSETS                   | 0                            | 0                            | 0                     | 0                     | 0                               | 1 1 1 1 1 1                    | 0                             |
| OTHER EXPENSES                           | (77,250)                     | (77,250)                     | (38,625)              | (33,175)              | 5,450                           | -14%                           | (69,750)                      |
|  | (4,844,302)                  | (4,934,800)                  | (2,979,680)           | (2,908,550)           | 71,130                          | -2%                            | (4,927,300)                   |
| CHANGE IN NET ASSETS                     | (3,173,559)                  | (3,239,380)                  | (1,712,198)           | (1,530,100)           | 182,098                         | -11%                           | (3,128,580)                   |
| Adjustments for Non-Cash (Revenue)       |                              |                              |                       |                       |                                 |                                |                               |
| and Expenditure                          |                              |                              |                       |                       |                                 |                                |                               |
| (Profit)/Loss on Asset Disposals         | 0                            | 0                            | 0                     | 0                     | 0                               |                                |                               |
| Depreciation on Assets                   | 386,563                      | 386,563                      | 225,495               | 225,495               | 0                               | 0%                             | 386,563                       |
|  | 386,563                      | 386,563                      | 225,495               | 225,495               | 0                               |                                | 386,563                       |
| Capital Expenditure                      |                              |                              |                       |                       |                                 |                                |                               |
| Land & Buildings                         | 0                            | 0                            | 0                     | 0                     | 0                               |                                | 0                             |
| Plant and Equipment                      | (164,500)                    | (164,500)                    | (101,500)             | (98,124)              | 3,376                           | -3%                            | (164,500)                     |
| Furniture & Equipment                    | 0                            | 0                            | 0                     | 0                     | 0                               | Y                              | 0                             |
| Infrastructure Assets - Roads            | (270,000)                    | (270,000)                    | (130,000)             | (124,791)             | 5,209                           | -4%                            | (270,000)                     |
| Infrastructure Assets - Other            | (20,000)                     | (20,000)                     | 0                     | 0                     | 0                               | 100                            | (226,600)                     |
| Infrastructure Assets - Footpaths        | (50,000)                     | (50,000)                     | 0                     | 0                     | 0                               | ,                              | (50,000)                      |
| Infrastructure Assets - Parks & Reserves | 0                            | 0                            | 0                     | 0                     | 0                               |                                | (50,000)                      |
| Infrastructure Assets - Drainage         | (9,000)                      | (9,000)                      | (9,000)               | (4,323)               | 4,677                           | -52%                           | (9,000)                       |
|  | (513,500)                    | (513,500)                    | (240,500)             | (227,238)             | 13,262                          | -6%                            | (720,100)                     |
| Capital Revenue                          | 10.0,500/                    | (525,500)                    | (2,10,500)            | (227,230)             | 10,202                          | -0.0                           | (720,100)                     |
| Proceeds from Disposal of assets         | 130,000                      | 130,000                      | 72,000                | 69,318                | (2,682)                         | -4%                            | 130,000                       |
| Debt Management                          | -                            | 27                           | 100                   |                       |                                 |                                |                               |
| Repayment of Debentures                  | (27,701)                     | (27,701)                     | (13,616)              | (13,616)              | 0                               | 0%                             | (27,701)                      |
| Reserves and Restricted Funds            |                              | 1000                         | 4 4 1                 | 1.5                   |                                 | 100                            |                               |
| Transfers to Reserves                    | (200,300)                    | (200,300)                    | (15,000)              | (16,437)              | (1,437)                         | 10%                            | (200,300)                     |
| Transfers from Reserves                  | 22,920                       | 22,920                       | 0                     | 0                     | 0                               |                                | 126,220                       |
|  | (177,380)                    | (177,380)                    | (15,000)              | (16,437)              | (1,437)                         |                                | (74,080)                      |
| Net Current Assets July 1 B/Fwd          | 234,565                      | 234,565                      | 234,565               | 234,565               | (0)                             | 0%                             | 234,565                       |
| Net Current Assets Year to Date          | 81,992                       | 16,171                       | 1,773,751             | 1,981,172             | 207,421                         | 12%                            | 39,852                        |
| Amount Raised from Rates                 | 3,223,004                    | 3,223,004                    | 3,223,004             | 3,239,185             | 16,180                          | 1%                             | 3,239,185                     |

#### SHIRE OF PEPPERMINT GROVE

#### Notes to and forming part of the Statement of Financial Activity

for the period 1 July 2018 to 31 January 2019

#### 1 Basis of Accounting

This financial report is a special-purpose financial report, which has been prepared in accorwith applicable Australian Accounting Standards, the Local Government Act 1995 (as ament and accompanying regulations. The report has been prepared on an accrual basis under the convention of historical cost accounting.

#### 2 Net Current Assets

#### **CURRENT ASSETS**

Cash - Unrestricted Cash - Restricted Receivables

#### **CURRENT LIABILITIES**

Sundry Creditors Leave Provisions

Less: Cash - Reserves - Restricted Add: Current Liabilities not cleared NET CURRENT ASSET POSITION

| YTD ACTUAL<br>2018/19  | C/FWD 1 July 2018      |
|------------------------|------------------------|
| 1,605,777<br>1,228,443 | 47.5                   |
| 537,427<br>3,371,647   | 96,840<br>1,636,542    |
| (146,818)<br>(188,779) | (174,757)<br>(188,779) |
| 3,036,050              | 1,273,006              |
| (1,228,443)<br>173,565 | (1,212,006)<br>173,565 |
| 1,981,172              | 234,565                |

#### SHIRE OF PEPPERMINT GROVE

#### Notes to and forming part of the Statement of Financial Activity

for the period 1 July 2018 to 31 January 2019

#### 3 Reserves

| (a) | Roads Reserve                          |
|-----|--|
|     | To be used for                         |
|     | Opening Balance                        |
|     | Amount Set Aside / Transfer to Reserve |
|     | Amount Used / Transfer from Reserve    |
|     | Interest Received                      |

# (b) Library Infrastructure Reserve To be used for Opening Balance Amount Set Aside / Transfer to Reserve Amount Used / Transfer from Reserve Interest Received

# (c) Staff Leave reserve To be used for Opening Balance Amount Set Aside / Transfer to Reserve Amount Used / Transfer from Reserve Interest Received

# (d) Infrastructure/Bld Mtce Reserve To be used for Opening Balance Amount Set Aside / Transfer to Reserve Amount Used / Transfer from Reserve Interest Received

# (e) Plant Reserve To be used for Opening Balance Amount Set Aside/Transfer to Reserve Amount Used/Transfer from Reserve Interest Received

# (f) Legal Costs Reserve To be used for Opening Balance Amount Set Aside/Transfer to Reserve Amount Used/Transfer from Reserve Interest Received

#### (g) Information Technology Reserve To be used for Opening Balance Amount Set Aside/Transfer to Reserve Amount Used/Transfer from Reserve Interest Received

| YTD ACTUAL | BUDGET   |
|------------|----------|
| 2018/19    | 2018/19  |
|            |          |
| 375,365    | 375,365  |
| 3/3,303    | 3/3,303  |
| 0          | 0        |
| 5,091      | 9,384    |
| 380,456    | 384,749  |
|            |          |
| 20,550     | 10.550   |
| 10,668     | 10,568   |
| 0          | 0        |
| 145        | 267      |
| 10,813     | 10,935   |
|            |          |
| 144,512    | 144,512  |
| 0          | 144,512  |
| 0          | (22,920) |
| 1,960      | 3,613    |
| 146,472    | 125,205  |
|            |          |
| 550,537    | 550,537  |
| 0.00       | 0        |
| 0          | 0        |
| 7,466      | 13,763   |
| 558,003    | 564,300  |
|            |          |
| 20,000     | 0        |
| 0,000      | 20,000   |
| o          | 20,000   |
| 271        | 500      |
| 20,271     | 20,500   |
|            |          |
| 85,000     | 85,000   |
| 05,000     | 150,000  |
| o          | 0        |
| 1,153      | 2,125    |
| 86,153     | 237,125  |
|            | 1111     |
| 25.633     | an ioi   |
| 23,066     | 23,066   |
| 0          | 0        |
| 212        | 0<br>577 |
| 23,379     | 23,643   |
| 63,373     | 43,043   |

#### SHIRE OF PEPPERMINT GROVE

#### Notes to and forming part of the Statement of Financial Activity

for the period 1 July 2018 to 31 January 2019

#### 3 Reserves

| 1) | Arts & Culture Reserve               |
|----|--------------------------------------|
|    | To be used for                       |
|    | Opening Balance                      |
|    | Amount Set Aside/Transfer to Reserve |
|    | Amount Used/Transfer from Reserve    |
|    | Interest Received                    |
|    |                                      |

**Total Cash Backed Reserves** 

| YTD ACTUAL<br>2018/19 | BUDGET<br>2018/19 |
|-----------------------|-------------------|
| 2,858                 | 2,858             |
| 0                     | 20,000            |
| 0                     | 0                 |
| 39                    | 71                |
| 2,897                 | 22,929            |
| 1,228,443             | 1,389,386         |

|                                    | YTD ACTUAL<br>2018/19 | BUDGET<br>2018/19 |
|------------------------------------|-----------------------|-------------------|
| Summary of Transfers To and (From) | 100                   |                   |
| Cash Backed Reserves               |                       |                   |
| Transfers to Reserves              |                       |                   |
| Roads Reserve                      | 5,091                 | 9,384             |
| Library Infrastructure Reserve     | 145                   | 267               |
| Staff Leave reserve                | 1,960                 | 3,613             |
| Infrastructure/Bld Mtce Reserve    | 7,466                 | 13,763            |
| Plant Reserve                      | 271                   | 20,500            |
| Legal Costs Reserve                | 1,153                 | 152,125           |
| Information Technology Reserve     | 313                   | 577               |
| Arts & Culture Reserve             | 39                    | 20,071            |
|                                    | 16,437                | 220,300           |
| Transfers from Reserves            |                       |                   |
| Roads Reserve                      | 0                     | 0                 |
| Library Infrastructure Reserve     | 0                     | . 0               |
| Staff Leave reserve                | 0                     | (22,920)          |
| Infrastructure/Bld Mtce Reserve    | 0                     | 0                 |
| Plant Reserve                      | 0                     | 0                 |
| Legal Costs Reserve                | 0                     | 0                 |
| IT Reserve                         | 0                     | 0                 |
| Arts & Culture Reserve             | 0                     | 0                 |
| 42.0 (2.1)                         | 0                     | (22,920)          |
| Total Transfer to/(from) Reserves  | 16,437                | 197,380           |

All of the above reserve accounts are supported by money held in financial institution

# SHIRE OF PEPPERMINT GROVE Notes to and forming part of the Statement of Financial Activity

for the period 1 July 2018 to 31 January 2019

#### 4 Cash and Investments

|                              | BALANCE<br>2018/19 | MOVEMENT  | BALANCE<br>2018/19 |
|------------------------------|--------------------|-----------|--------------------|
| Restricted Cash Investments  |                    |           |                    |
| Library Projects Reserve     | 10,668.00          | 144.67    | 10,812.67          |
| Infrastructure/Building Mtce | 550,537.00         | 7,466.27  | 558,003.27         |
| Plant Reserve                | 20,000.00          | 271.24    | 20,271.24          |
| IT Reserve                   | 23,066.00          | 312.81    | 23,378.81          |
| Road Works reserve           | 375,365.00         | 5,090.63  | 380,455.63         |
| Staff Leave Reserve          | 144,512.00         | 1,959.84  | 146,471.84         |
| Arts/Culture Reserve         | 2,858.00           | 38.77     | 2,896.77           |
| Legal Costs Reserve          | 85,000.00          | 1,152.77  | 86,152.77          |
| Total Reserves               | 1,212,006.00       | 16,437.00 | 1,228,443.00       |

#### Unrestricted Cash/Investments

| Municipal Fund         |  |
|------------------------|--|
| Petty Cash             |  |
| Term Deposit Municipal |  |

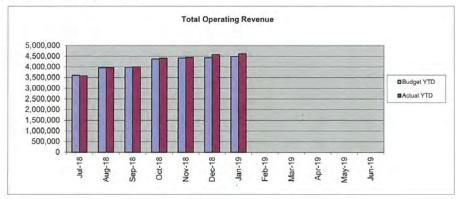
| 326,895.99 | 170,584.73   | 497,480.72   |
|------------|--------------|--------------|
| 800.00     | 400.00       | 1,200.00     |
| 0.00       | 1,107,096.44 | 1,107,096.44 |
| 327,695,99 | 1.278.081.17 | 1.605.777.16 |

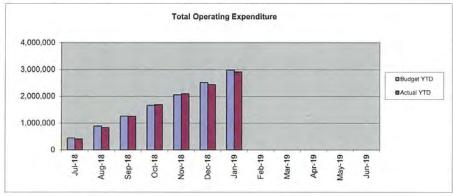
| Fund and<br>TD Number         | Amount<br>Invested | Start<br>Date | Maturity<br>Date | Term<br>(Days) | Interest<br>Rate % | Expected<br>Interest |
|-------------------------------|--------------------|---------------|------------------|----------------|--------------------|----------------------|
| Reserves                      | 1,228,443.24       | 24/12/2018    | 25/03/2019       | 91             | 2.65%              | 8,116.14             |
| Reserves Interest Receivable  |                    |               |                  |                |                    | 8,116.14             |
| Municipal 1                   | 503,205.48         | 26/11/2018    | 25/02/2019       | 91             | 2.68%              | 3,362.24             |
| Municipal 2                   | 603,890.96         | 10/12/2018    | 11/03/2019       | 91             | 2.71%              | 4,080.15             |
| Municipal Interest Receivable |                    |               |                  |                |                    | 7,442.39             |

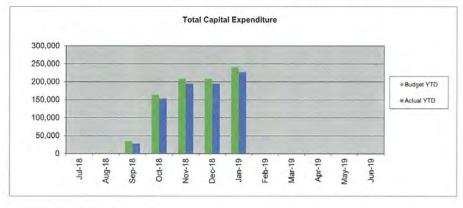
# SHIRE OF PEPPERMINT GROVE Notes to and forming part of the Statement of Financial Activity

for the period 1 July 2018 to 31 January 2019

#### 5 Revenues and Expenditures







CAPITAL EXPENDITURE 2018/19 (as at 31 JANUARY 2019)

|                                    |                                 | EXDENDITIBE | TIBE    | S       | SOLIBCE OF ELINDS BLIDGET | JOHN SOIN  | TIC     | 103     | STATISTICS ACTUALS | MINE APPLI | ALC     |
|------------------------------------|---------------------------------|-------------|---------|---------|---------------------------|------------|---------|---------|--------------------|------------|---------|
|                                    |                                 | CALCIND     | TOUR    | 2       | ONCE OF FO                | אחחם-בחאוו | 35.1    | 000     | UNCE OF FO         | NUS-ACIO   | ALS     |
|                                    |                                 | 2018/19     | 2018/19 | 2018/19 | 2018/19                   | 2018/19    | 2018/19 | 2018/19 | 5018/19            | 2018/19    | 2018/19 |
| Proposed Date of Project           | Description                     | Budget      | Actual  | Grants  | Trade-In                  | Reserves   | Muni.*  | Grants  | Trade-In           | Reserves   | Muni.*  |
| November 2018                      | FORD RANGER                     | 43,500      | 42,051  |         | 39,000                    |            | 4,500   |         | 38,182             |            | 3,869   |
| November 2018                      | TOYOTA HILUX                    | 33,000      | 32,727  |         | 31,000                    |            | 2,000   |         | 31,136             |            | 1,591   |
| January 2019                       | SKODA OCTAVIA                   | 30,000      | 0       |         | 27,000                    |            | 3,000   |         |                    |            |         |
| April 2019                         | TOYOTA HILUX                    | 33,000      | 0       |         | 31,000                    |            | 2,000   |         |                    |            |         |
| August 2018                        | KUBOTA/TRACTOR/MOWER/B'HOE      | 25,000      | 23,346  |         | 2,000                     |            | 23,000  |         |                    |            | 23,346  |
| <b>TOTAL PLANT &amp; EQUIPMENT</b> | 5                               | 164,500     | 98,124  | 0       | 130,000                   | 0          | 34,500  | 0       | 69,318             | 0          | 28,806  |
| August 2018                        | SUMP FENCE                      | 000'6       | 4,323   |         |                           |            | 000'6   |         |                    |            | 4,323   |
| TOTAL DRAINAGE INFRASTRUCTURE      | RUCTURE                         | 000'6       | 4,323   | 0       | 0                         | 0          | 9,000   | 0       | 0                  | 0          | 4,323   |
| October 2018                       | THE ESPLANADE (KEANE TO IRVINE) | 130,000     | 124,791 | 80,867  |                           |            | 49,133  | 80,867  |                    |            | 43,924  |
| May 2019                           | HOBBS PLACE                     | 120,000     | 0       |         |                           |            | 120,000 |         |                    |            |         |
| May 2019                           | KERBING                         | 20,000      | 0       |         |                           |            | 20,000  |         |                    |            |         |
| TOTAL ROADS                        |                                 | 270,000     | 124,791 | 80,867  | 0                         | 0          | 189,133 | 80,867  | 0                  | 0          | 43,924  |
| May 2019                           | FOOTPATHS                       | 50,000      | 0       |         |                           |            | 50,000  |         |                    |            |         |
| TOTAL FOOTPATHS                    |                                 | 50,000      | 0       | 0       | 0                         | 0          | 20,000  | 0       | 0                  | 0          | 0       |
| November 2018                      | DEPOT FENCE                     | 20,000      | 0       |         |                           |            | 20,000  |         |                    |            |         |
|                                    | RIVER HEADLAND                  |             |         |         |                           |            |         |         |                    |            |         |
| TOTAL OTHER INFRASTRUCTURE         | TURE                            | 20,000      | 0       | 0       | 0                         | 0          | 20,000  | 0       | 0                  | 0          | 0       |
| Grand Total                        |                                 | 513,500     | 227,238 | 80,867  | 130,000                   | 0          | 302,633 | 80,867  | 69,318             | 0          | 77,052  |
|                                    |                                 |             |         |         | 513                       | 513,500    |         |         | 227,               | 227,238    |         |
| RENEWAL CAPEX                      |                                 | 484,500     | 222,915 |         |                           |            |         |         |                    |            |         |
| NEW CAPEX                          |                                 | 29,000      | 4,323   |         |                           |            |         |         |                    |            |         |
| Grand Total                        |                                 | 513,500     | 227,238 |         |                           |            |         |         |                    |            |         |
|                                    |                                 |             |         |         |                           |            |         |         |                    |            |         |

| Renewal CAPEX net of trade-ins  | 354,500 | 354,500 153,596 |
|---------------------------------|---------|-----------------|
| Estimated depreciation expenses | 386,563 | 386,563 386,563 |
| Asset Sustainability Ratio      | 0.92    | 0.40            |



# **Ordinary Council Meeting**

8.5.3 - Account Paid - December 2018

#### **ACCOUNTS PAID IN DECEMBER 2018**

| EFT No. | Vendor Name                                     | Details                                      | EFT Amount | Payment Date |
|---------|---|--|------------|--------------|
| 263     | DONALD BURNETT                                  | STAFF REIMBURSEMENT                          | 34.00      | 05/12/2018   |
| 263     | CLEAN CITY GROUP PTY LTD                        | BIN SERVICE, BBQ & PUBLIC TOILET MAINTENANCE | 5,060.00   | 05/12/2018   |
| 263     | WENDY CASTLES                                   | BOND REFUND                                  | 605.00     | 05/12/2018   |
| 264     | PROFESSIONAL PC SUPPORT PTY LTD (PPS)           | LIBRARY MANAGED IT SERVICES DEC 2018         | 5,743.71   | 11/12/2018   |
| 264     | WESTERN METROPOLITAN REGIONAL COUNCIL           | WASTE DISPOSAL COLLECTIONS 11/11,23/11       | 8,729.64   | 11/12/2018   |
| 264     | WILSON SECURITY                                 | SECURITY CALL OUT & PATROL                   | 823.19     | 11/12/2018   |
| 264     | ACURIX NETWORKS PTY LTD                         | LIBRARY WIFI DECEMBER 2018                   | 368.50     | 11/12/2018   |
| 264     | KONE ELEVATORS PTY LTD                          | ELEVATOR SERVICE 01/01/19-31/03/19           | 1,903.01   | 11/12/2018   |
| 264     | OPEN SYSTEMS TECHNOLOGY PTY LTD (COUNCIL FIRST) | COUNCILFIRST SUBSCRIPTION JAN-MAR 19         | 19,267.95  | 11/12/2018   |
| 264     | SUEZ RECOVERY & RECYCLING (PERTH) PTY LTD       | WATE REMOVAL SERVICES NOV 18                 | 357.06     | 11/12/2018   |
| 264     | WINC AUSTRALIA PTY LTD                          | STATIONERY                                   | 362.96     | 11/12/2018   |
| 264     | TOTAL PACKAGING (WA) PTY LTD                    | COMPLIMENTARY DOG WASTE BAGS                 | 858.00     | 11/12/2018   |
| 264     | BUNNINGS TRADE                                  | PLANT PART REPAIRS AND HARDWARE              | 82.48      | 11/12/2018   |
| 264     | BUTLER SETTINERI (AUDIT) PTY LTD                | AUDIT FEES                                   | 1,682.91   | 11/12/2018   |
| 264     | D U ELECTRICAL PTY LTD                          | ADMINISTRATION BUILDING MAINTENANCE          | 132.00     | 11/12/2018   |
| 264     | TEMPTATIONS CATERING                            | CATERING FOR MEETING 29/11/18                | 562.00     | 11/12/2018   |
| 264     | STRATA GREEN                                    | HORTICULTURAL SUPPLIES                       | 795.37     | 11/12/2018   |
| 264     | CTI COURIERS .                                  | LIBRARY FREIGHT                              | 409.60     | 11/12/2018   |
| 264     | TASSIE DEVIL LINEMARKING                        | MISCELLANEOUS LINE MARKING                   | 3,815.90   | 11/12/2018   |
| 264     | BEE ADVICE                                      | FORESHORE BEE RELOCATION                     | 200.00     | 11/12/2018   |
| 264     | FASTA COURIERS & TAXI TRUCKS                    | COURIER CHARGES                              | 42.14      | 11/12/2018   |
| 264     | BUZZ ENTERPRISES PTY LTD t/as Sifting Sands     | KEARNS POINT PLAYGROUND MAINTENANCE          | 594.00     | 11/12/2018   |
| 264     | BY WORD OF MOUTH CATERING                       | CATERING FOR MEETING 27/11/18                | 353.76     | 11/12/2018   |
| 264     | WESTON ROAD SYSTEMS                             | TRAFFIC CONTROL AT THE ESPLANADE             | 1,100.00   | 11/12/2018   |
| 264     | SALARY PACKAGING AUSTRALIA PTY LTD              | EMPLOYEE SALARY SACRIFICE DEDUCTIONS         | 368.89     | 11/12/2018   |
| 264     | MARKET CREATIONS                                | STATIONERY                                   | 2,112.00   | 11/12/2018   |
| 264     | KINZONE   | CHRISTMAS DECORATIONS                        | 1,045.00   | 11/12/2018   |
| 264     | CASSIDY HULTGREN                                | BOND REFUND                                  | 550.00     | 11/12/2018   |
| 264     | HORT PLAN PTY LTD                               | BOND REFUND                                  | 1,000.00   | 11/12/2018   |
| 264     | ROSALIND POTTS                                  | BOND REFUND                                  | 550.00     | 11/12/2018   |
| 264     | McLEODS BARRISTERS & SOLICITORS                 | LEGAL FEES                                   | 4,536.40   | 11/12/2018   |
| 264     | TURFMASTER FACILITY MANAGEMENT                  | MOWING OF RESERVES NOVEMBER 2018             | 2,885.30   | 11/12/2018   |

### **ACCOUNTS PAID IN DECEMBER 2018**

| EFT No. | Vendor Name                           | Details                                      | EFT Amount | Payment Date |
|---------|---------------------------------------|--|------------|--------------|
| 264     | CLEAN CITY GROUP PTY LTD              | BIN SERVICE, BBQ & PUBLIC TOILET MAINTENANCE | 935.00     | 11/12/2018   |
| 264     | WESTBOOKS                             | LIBRARY BOOK STOCK                           | 380.58     | 11/12/2018   |
| 264     | SUNNY SIGN COMPANY PTY LTD            | CONVEX SAFETY MIRROR                         | 138.93     | 11/12/2018   |
| 264     | CR CHARLES HOHNEN                     | COUNCILLOR ALLOWANCE                         | 3,750.00   | 11/12/2018   |
| 264     | CR KAREN FARLEY                       | COUNCILLOR ALLOWANCE                         | 3,750.00   | 11/12/2018   |
| 264     | CR PETER MACINTOSH                    | COUNCILLOR ALLOWANCE                         | 3,750.00   | 11/12/2018   |
| 264     | BALE DATA SERVICES                    | LIBRARY STATIONERY                           | 51.48      | 11/12/2018   |
| 264     | FLEXIGLASS CHALLENGE PTY LTD          | PLANT EQUIPMENT MAINTENANCE                  | 975.02     | 11/12/2018   |
| 264     | NAPOLEON PAPIER & CO                  | LIBRARY BOOK STOCK                           | 688.29     | 11/12/2018   |
| 264     | LSV BORRELLO LAWYERS                  | LEGAL FEES                                   | 10,986.25  | 11/12/2018   |
| 264     | MOSMAN HEIGHTS NEWSAGENCY ROUND       | LIBRARY NEWSPAPERS                           | 724.80     | 11/12/2018   |
| 264     | MCGEES PROPERTY                       | VALUATION FEE                                | 3,025.00   | 11/12/2018   |
| 265     | A S DISTRIBUTORS                      | RAILWAY SLEEPERS                             | 1,980.00   | 17/12/2018   |
| 266     | WINC AUSTRALIA PTY LTD                | STATIONERY                                   | 195.55     | 18/12/2018   |
| 266     | GLENN SWIFT ENTERTAINMENT             | LIBRARY STORY READING                        | 462.00     | 18/12/2018   |
| 266     | AUSTRALIAN TAXATION OFFICE            | BAS NOVEMBER 2018 - PAYG FBT                 | 17,728.00  | 18/12/2018   |
| 266     | INCREDIBLE BULK                       | BULK VERGE COLLECTION DEC 2018               | 8,250.00   | 18/12/2018   |
| 266     | TEMPTATIONS CATERING                  | CATERING FOR MEETING 11/12/18                | 420.20     | 18/12/2018   |
| 266     | VANESSA OBRIEN                        | STAFF REIMBURSEMENT                          | 15.51      | 18/12/2018   |
| 266     | ADS - ADVERTISING DESIGN SERVICE      | CAROLS BY CANDELIGHT MARKETING               | 3,824.70   | 18/12/2018   |
| 266     | CHERIE K RYAN                         | STAFF REIMBURSEMENT                          | 33.31      | 18/12/2018   |
| 266     | PAUL RAWLINGS                         | STAFF REIMBURSEMENT                          | 169.27     | 18/12/2018   |
| 266     | WA TREASURY CORPORATION               | LOAN CAPITAL REPAYMENT                       | 41,700.34  | 18/12/2018   |
| 266     | WORKWEAR GROUP                        | UNIFORM AND WORKWEAR                         | 266.70     | 18/12/2018   |
| 266     | ROADSHOW PUBLIC PERFORMANCE LICENSING | LIBRARY PUBLIC PERFORMANCE LICENCE           | 275.00     | 18/12/2018   |
| 266     | FIRE SHIELD SERVICES                  | LIBRARY BUILDING MAINTENANCE                 | 1,353.00   | 18/12/2018   |
| 266     | DONALD BURNETT                        | STAFF REIMBURSEMENT                          | 471.56     | 18/12/2018   |
| 266     | BENERIN PTY LTD                       | OFFICE LANDSCAPING SUPPLIES                  | 1,309.00   | 18/12/2018   |
| 266     | JACK GLASS                            | STAFF REIMBURSEMENT                          | 165.00     | 18/12/2018   |
| 266     | INDIVIDUAL DEVELOPMENTS               | BOND REFUND                                  | 1,000.00   | 18/12/2018   |
| 266     | RON NORRIS                            | BOND REFUND                                  | 100.00     | 18/12/2018   |
| 266     | DEAN BROWN                            | STAFF REIMBURSEMENT                          | 30.20      | 18/12/2018   |

### **ACCOUNTS PAID IN DECEMBER 2018**

| EFT No. | Vendor Name                                    | Details                                      | EFT Amount | Payment Date |
|---------|--|--|------------|--------------|
| 266     | TOWN OF CLAREMONT                              | EMERGENCY SERVICES CONTRIBUTION              | 4,000.00   | 18/12/2018   |
| 266     | LANDGATE                                       | GROSS RENTAL VALUATIONS                      | 167.51     | 18/12/2018   |
| 266     | IRON MOUNTAIN AUSTRALIA GROUP PTY LTD (RECALL) | EXTERNAL RECORDS STORAGE JAN 2018            | 103.05     | 18/12/2018   |
| 266     | CLEAN CITY GROUP PTY LTD                       | BIN SERVICE, BBQ & PUBLIC TOILET MAINTENANCE | 5,335.00   | 18/12/2018   |
| 266     | DEPT OF FIRE & EMERGENCY SERVICES (DFES)       | FESA 2018/19 QTRLY CONTRIBUTION              | 116,640.25 | 18/12/2018   |
| 266     | FUJI XEROX                                     | LIBRARY PRINTING EXPENSES                    | 1,879.90   | 18/12/2018   |
| 267     | JOSHUA CARACCIOLO                              | STAFF REIMBURSEMENT                          | 1,169.00   | 21/12/2018   |
| 267     | PAUL RAWLINGS                                  | STAFF REIMBURSEMENT                          | 172.19     | 21/12/2018   |
| 267     | TIM WHITHAM                                    | STAFF REIMBURSEMENT                          | 562.71     | 21/12/2018   |
| 267     | WA SUPERANNUATION                              | EMPLOYEE SUPERANNUATION CONTRIBUTION         | 30,944.93  | 21/12/2018   |
| 268     | SALARY PACKAGING AUSTRALIA PTY LTD             | EMPLOYEE SALARY SACRIFICE DEDUCTIONS         | 368.89     | 24/12/2018   |
| 268     | EASIFLEET                                      | EMPLOYEE SALARY SACRIFICE DEDUCTIONS         | 1,490.31   | 24/12/2018   |
|         | 7  | TOTAL EFT's                                  | 338,669.20 |              |

| Chq. No. | Payee                                      | Details                     | Chq. Amount | Payment Date |
|----------|--|-----------------------------|-------------|--------------|
| 406      | SHIRE PRESIDENT RACHEL THOMAS              | PRESIDENT ALLOWANCE         | 9,125.00    | 11/12/2018   |
| 407      | CR GREG PETERS                             | COUNCILLOR ALLOWANCE        | 3,750.00    | 11/12/2018   |
| 408      | CR DAWNE HORREX                            | COUNCILLOR ALLOWANCE        | 3,750.00    | 11/12/2018   |
| 409      | PETTY CASH                                 | CAROLS BY CANDLELIGHT FLOAT | 400.00      | 11/12/2018   |
| 411      | DEPARTMENT OF TRANSPORT (VEHICLE SERVICES) | DINGHY REGISTRATION 2019/20 | 40.70       | 11/12/2018   |
|          |  | TOTAL CHEQUES               | 17,065.70   |              |

| DD No.  | Vendor Name                 | Details                             | DD Amount | Payment Date |
|---------|-----------------------------|-------------------------------------|-----------|--------------|
| DD00032 | WESTNET PTY LTD             | BMS SYSTEM DECEMBER 2018            | 75.89     | 03/12/2018   |
| DD00034 | SYNERGY                     | ELECTRICITY                         | 728.80    | 05/12/2018   |
| DD00033 | SHIRE CREDIT CARDS          | SEE DETAILED CREDIT CARD STATEMENTS | 7,900.46  | 10/12/2018   |
| DD00035 | SYNERGY                     | ELECTRICITY                         | 1,595.35  | 11/12/2018   |
| BPAY6   | TELSTRA CORPORATION LIMITED | TELEPHONE/DATA                      | 89.98     | 18/12/2018   |
| DD00036 | SYNERGY                     | ELECTRICITY                         | 33.90     | 19/12/2018   |
| DD00037 | BP AUSTRALIA LIMITED        | FUEL                                | 940.02    | 21/12/2018   |
| DD00038 | SYNERGY                     | ELECTRICITY                         | 3,181.55  | 24/12/2018   |
|         |                             | TOTAL DIRECT DEBITS                 | 14,545.95 |              |

12/10/2018

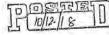
Statement Report



V# 3084 INV# MIS NOU 18 Date : 28/11/18

FlexiPurchase Account Statement

Statement for NAB



Statement Period: Cardholder Name:

30 Oct 2018 to 28 Nov 2018

Donovan Norgard



JSKR VISA Purchasing Card (Client Expenses)

On Completion

# Ordinary Council Meeting Attachments

26 February 2019

12/10/2018

Statement Report



V#: 3084 MUF MLSNOVI8 1 TALE: 28/11/2018,

FlexiPurchase Account Statement

Statement for NAB

Statement Period: 30 Oct 2018 to 28 Nov 2018 Cardholder Name: Paul Rawlings

JSKR VISA Purchasing Card (Client Expenses)



| Onle<br>GL Crute  | Defauls<br>CCOsts  | Pi and all and    | Ammoval                    | Pleceipt<br>For | Amount (SAUD)        |
|---|--|-------------------|----------------------------|-----------------|----------------------|
| Dr. Chok.   | Ct. U.50   | Elegator-spiles   | N//                        | 10)             | 50%                  |
| 06 Nov 2018<br>27250<br>Purchase Office<br>Stationery     | Officeworks 0604<br>129<br>works 0604                            | Fremantle<br>0403 | Approval Req'd             | \$6,77          | \$74.51<br>\$74.51   |
| 22 Nov 2018<br>28340<br>Purchase Wook<br>Volounteer Reco  | Woolworths 4356<br>139<br>worths 4356<br>ognition Night 23/11/18 | Collesioe<br>0403 | Approval Reg'd<br>\$128,75 | \$12.87         | \$141.62<br>\$141.62 |
| 23 Nov 2018<br>28280<br>Purchase Chpt1<br>Refreshments to | Chpt1 Peppermint<br>139<br>or Meeting with OST                   | Gr<br>0403        | Approval Req'd<br>\$6.36   | \$0.64          | \$7.00               |
| 28 Nov 2018<br>27130<br>Account Fees C<br>Account Fee No  |  | 0403              | No Appr Req'd<br>\$6.20    | \$0.62          | \$6.82<br>\$6.82     |
| 7   |  |                   | Total Inc. No.             |                 | TATION AND           |

| Cardholder Declaration   |   |
|--|---|
| I declare that all purchases were authorised or necessar Signature | ily incurred on behalf of the company.  Dated 10 112 VS |
| Employee iD: 24  |   |
| Approved By  |   |
| Signature  | Dated / /   |

#### On Completion

# Ordinary Council Meeting Attachments

### 26 February 2019

12/10/2018

Statement Report



V#: 3084 | NUXH MCS NOVI8 2 | DAIE: 28/11/18

FlexiPurchase Account Statement

Statement for NAB

POSMETO

Statement Period: 30 Oct 2018 to 28 Nov 2018

Cardholder Name: Paul Rawlings

JSKR VISA Purchasing Card (Client Expenses)



| Data      | Details  | Secretary. | Approve1                  | Peaceopt | Amount (124(III)     |
|-----------|--|------------|---------------------------|----------|----------------------|
| Of rolls. | EL code  | Department | Net                       | 44       | 517156               |
|           | Account Fees<br>129<br>Cc Maintenance Fee<br>October Maintenance Fee | 0403       | No Appr Req'd<br>\$100.00 | \$10.00  | \$110.00<br>\$110.00 |
|           |  |            | Total for this            | puried:  | \$110.00             |

| Card | no. | der | Dec | lara | tion |
|------|-----|-----|-----|------|------|
|      |     |     |     |      |      |

Employee ID: 24

Approved By

Signature \_\_\_\_\_\_ Dated \_\_\_/\_

#### On Completion

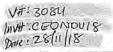
# Ordinary Council Meeting Attachments

### 26 February 2019

12/10/2018

Stalement Report





FlexiPurchase Account Statement

Statement for NAB

Statement Period: 30 Oct 2018 to 28 Nov 2018 Cardholder Name: Donald Burnett

JSKR VISA Purchasing Card (Client Expenses)



| Date  | Details   |                         | A)pprovai                                  | Receipt      | Amount            | (SAUD   |
|---|---|-------------------------|--|--------------|-------------------|---------|
| sal costo   | CL Unite  | Doparto re              | tk t                                       | Tos          | (5 m) e           |         |
| 06 Nov 2018<br>28280<br>Purchase Woo<br>Catering                                  | Woolworths 4356<br>190<br>olworths 4356                                 | Cottesloe<br>0403       | Approval Reg'd<br>\$18.18                  | \$1.82       | \$20.00           | \$20.0  |
| 06 Nov 2018   | Subway Mosman<br>Peppermint Gr  | Park                    | Approval Reg'd                             | V)           |                   | 107.90  |
| 28280<br>Purchase Sub<br>catering   | 190<br>way Mosman Park  | 0403                    | \$98.09                                    | \$9,81       | \$107.90          |         |
|   | Telethon Kids Inst<br>190<br>thon Kids Institut<br>ethon Kids Institute | itut West Perth<br>0401 | Approval Req'd<br>\$909.09                 | \$90.91      | \$1<br>\$1,000.00 | ,000.00 |
| 19 Nov 2018<br>28280<br>Purchase Woo<br>catering for Wi                           | Woolworths 4356<br>190<br>Iworths 4356<br>ESROC CEO meeiling            | Cottesloe<br>0403       | Approval Req'd<br>\$22,18                  | v <br>\$2.22 | \$24.40           | \$24.40 |
| 19 Nov 2018<br>28280<br>Purchase Offic<br>Um for function                         |   | Subiaco<br>0401         | Approval Reg'd<br>\$71.82                  | \$7.18       | \$79.00           | \$79.00 |
| 21 Nov 2018<br>28280<br>Purchase Woo<br>catering for Wil                          | Woolworths 4356<br>190<br>Iworths 4356<br>ESROC Mayors meeting          | Cottesjoe<br>0401       | Approval Req'd<br>s20,14                   | 92.01        | \$22.15           | \$22,15 |
| 28 Nov 2018<br>27130<br>Account Fees<br>bank charges                              | Account Fees<br>190<br>Cc Fp User Fee                                   | 0403                    | No Appr Req'd<br>s6,20                     | \$0.62       | \$5.82            | \$6.82  |
|   | 1   |                         | Total for this p                           | erior).      | 59 7 70           | 27      |
| Cardholder De declare that all pur Signature Employee ID: 5 Approved By Signature | // // / ///   | necessarily incurred    | Dated //////////////////////////////////// |              |                   |         |

On Completion



V#: 3084 Inut: MLS NOV18 Date: 28/11/2018.

FlexiPurchase Account Statement

Statement for NAB



Statement Period: 30 Oct 2018 to 28 Nov 2018

Cardholder Name: Debra Burn

JSKR VISA Purchasing Card (Client Expenses)



| <u>Date</u><br>GL Code  | <u>Details</u><br>CC'Code                        | <u>Separtment</u>    | Approval<br>Net              | Receipt<br>Tax          | Amount (\$AUD        |
|---|--|----------------------|------------------------------|-------------------------|----------------------|
| 31 Oct 2018<br>28830<br>Purchase Me<br>Replace head                     | Iville Subaru                                    | ille<br>106          | Approved<br>\$52,00          | √ <br>\$5.20            | \$57.20<br>\$57,20   |
| 30 Oct 2018<br>28470<br>Purchase Boo<br>Adult books                     | Booktopia Pty Lid Li<br>139 i<br>oktopia Pty Ltd | dcombe<br>106        | Approved<br>\$352.82         | <u>[⊻]</u><br>535.28    | \$388.10             |
| 30 Oct 2018<br>28500<br>Purchase Bun<br>Fairy lights                    | Bunnings 391000 Pe<br>139 1<br>inlings 391000    | oppermint G          | r Approved<br>\$24,45        | (√)<br>sz.45            | \$26.90              |
| 01 Nov 2018<br>28360<br>Purchase Bp /<br>Petrol for 1DV                 | Applecross 6200                                  | Applecross           | Approved<br>\$73,71          | <u> ⊻</u>  <br>\$7,37   | \$81.08<br>\$81.08   |
| 05 Nov 2018<br>28471<br>Purchase Boo<br>Children's boo                  | ktopia Pty Ltd                                   | dcombe<br>106        | Approved<br>\$24.77          | [ <u>√</u> ]<br>52.48   | \$27.25<br>\$27.25   |
| 08 Nov 2018<br>27180<br>Purchase Wan<br>Subscription G                  | ewsdti   | Park<br>106          | Approved<br>\$10.74          | [ <u>v</u> 1.<br>\$1.07 | \$11.81<br>\$11.81   |
| 09 Nov 2018<br>28545<br>Purchase Sou<br>Software licen                  |  | 106<br>community his | Approved<br>\$131.82<br>tory | <u>√</u><br>\$13.18     | \$145.00<br>\$145.00 |
| 13 Nov 2018<br>28545<br>Purchase (USI<br>Software licen                 | 0 190,00) Jotform Inc.                           | w:Jotf<br>106        | Approved<br>\$267.95         | S0,00                   | \$267.95<br>\$267.95 |
| 15 Nov 2018<br>27160<br>Purchase John<br>Kobo E-reader                  |  | 77000<br>06          | Approved<br>\$196.17         | √ <br>\$19.62           | \$215.79<br>\$215.79 |
| 15 Nov 2018<br>28545<br>Purchase Adol<br>Software licen<br>ABN: 9805591 | be Creative Cloud<br>ce                          | 1 180061486<br>06    | 63 Approved<br>\$39,99       | ( <u>√</u><br>\$4.00    | \$43.99<br>\$43.99   |
| 16 Nov 2018   | Officeworks 0604 Fre                             | mantle               | Approved                     | N.                      | \$72.00              |

| 28500<br>Purchase Offic<br>Poster frames                  | 139<br>eworks 0604   | 1100              | \$65.45                   | 46.55                   | \$72.00              |
|---|--|-------------------|---------------------------|-------------------------|----------------------|
| 16 Nov 2018   | Bookdepository.C   | om .              | Approved                  | ( <u>V</u> )            | \$102.88             |
| 28470<br>Purchase Boo<br>Adult library bi                 | 441452307905<br>139<br>kdepository.Com<br>loks                             | 1106              | \$93,53                   | \$9,35                  | \$102.88             |
| 17 Nov 2018<br>28470<br>Purchase Boo<br>Adult library be  |  | Lidcombe<br>1106  | Approved<br>\$162,02      | (V)<br>\$16,28          | \$179.10<br>\$179.10 |
|   | Eot Training Sydn<br>119<br>Training Sydney<br>ervice of Alcohol Trainin   | 0403              | Approved<br>\$22.15       | <b>∀</b>  <br>\$2,22    | \$24.37<br>\$24.37   |
|   | Collins Bookseller<br>120<br>ns Booksellers<br>Young Writers Compatible    | 1106              | Approved<br>\$559.09      | ( <u>√</u> )<br>\$55.91 | \$615,00<br>\$615,00 |
|   | Academy Coffe K<br>190<br>Jomy Coffe Kitchen<br>ars meeting hospitality of | 1106              | ontApproved<br>\$23,18    | i⊻]<br>\$2.32           | \$25.50              |
| 22 Nov 2018<br>27190<br>Purchase Wan<br>Subscription V    | Wanewsdti Osbor<br>139<br>ewsdti<br>/est Australian and Sund               | 1106              | Approved<br>\$210.46      | ∳<br>\$21,05            | \$231.51<br>\$231.51 |
| 23 Nov 2018<br>283-10<br>Purchase Wao<br>Soft drinks for  | Woolworths 4356<br>190<br>Iworths 4356<br>catering for Volunteers E        | 0403_             | Approved<br>\$8.36        | (⊻)<br>⊈0,84            | \$9,20               |
| 28 Nov 2018<br>27130<br>Account Fees C<br>Credit card fee | Account Fees<br>190<br>Cd Fp User Fee                                      | 1106              | No Appr Req'd<br>\$6,20   | 1_1<br>\$0.62           | \$6.82<br>\$6.82     |
|   |  |                   | TOERGERINE PE             | idle                    | 252501450A           |
| Cardholder De   | claration  |                   |                           |                         |                      |
|   | rchasos yeare authorised   | or nocossarily in | curred on behalf of the c | ompany.                 | 518                  |
| Employee ID: 5  | 1 0  |                   |                           |                         |                      |
| Approved By<br>Signature                                  | MIM  | •                 | Dated 10, 70              | 1/3                     |                      |
| On Completion   | - plat to  | Nemotiany         |                           |                         |                      |

Page 2 of 2

12/11/2018

Statement Report



INH! ADULTLIBNOUTS

FlexiPurchase Account Statement

Statement for NAB

Statement Period: 30 Oct 2018 to 28 Nov 2018 Cardholder Name: Lance Hopkinson



JSKR VISA Purchasing Card (Client Expenses)

| Date   | Details   |                          | . Approvat                                    | Receip                      | Amount (SAUD                                  |
|--|---|--------------------------|---|-----------------------------|---|
| GL Code  | CC Code   | Department               | Met   | 781                         | Gross-  |
| 02 Nov 2018<br>28500<br>Purchase Ofw<br>PHOTO PAPE     | Ofwks Online Be<br>139<br>ks Online Bentleigh<br>R & INK FOR M.PK CAL | 1106                     | Approved<br>\$155,35                          | \$15.53                     | \$170.88<br>\$170.88                          |
|  | Ofwks Online Be<br>139<br>ks Online Bentleigh<br>PICTURE FRAMES (2ND  | 1105                     | Approved<br>\$477.27<br>ELLED REFER CREDI     | \$47.73<br>T 16.11.18)      | \$525.00<br>\$525,00                          |
| 02 Nov 2018  | Cavalier Art And<br>Shore   | Draft North              | Approved                                      | (OF                         | \$225.30                                      |
| 28500<br>Purchase Cave<br>EXHIBITION N                 | 190<br>alier Art And Draft  | 1106                     | \$204,82                                      | \$20,48                     | \$225.30                                      |
| 07 Nov 2018<br>28770<br>Purchase Woo<br>KITCHEN REC    | Woolworths 4356<br>139<br>Iworths 4356<br>DUIREMENTS (BISCUIT         | 1106                     | Approved<br>\$7.14                            | \$0.71                      | \$7.85<br>\$7.85                              |
| 12 Nov 2018<br>28470<br>Purchase Book<br>ADULT BOOK    |   | d Lidcombe<br>1106       | Approved<br>\$49,86                           | \$4,99                      | \$54.85<br>\$54.85                            |
| 12 Nov 2018  | Bookdepository.0  | Com                      | Approved                                      | V                           | \$251.10                                      |
| 28470<br>Purchase Book<br>ADULT BOOK                   | 139<br>kdepository.Com  | 1106                     | \$228.27                                      | \$22,83                     | \$251.10                                      |
| 12 Nov 2018<br>28470<br>Purchase Book<br>ADULT BOOK    |   | d Lidcombe<br>1106       | Approved<br>\$313.32                          | 531.33                      | \$344.65<br>\$344.65                          |
| 15 Nov 2018<br>28473<br>Purchase Jbhil<br>ADULT CD /D\ | Jbhifi,Com.Au 03<br>139<br>Ii.Com.Au<br>/D                            | 195777000<br>1106        | Approved<br>\$183.41                          | S18.34                      | \$201.76<br>\$201.75                          |
| 15 Nov 2018  | Bookdepository.0  | Com                      | Approved                                      | V                           | \$27.66 CF                                    |
| 28470<br>Credit Voucher<br>CREDIT FOR                  | 139<br>Bookdepository.Com<br>NON SUPPLY (ORDERE                       | 1106<br>IDU-275-74295589 | \$25.15 CR<br>688)                            | \$2.51 CR                   | \$27,66 CR                                    |
|  | Officeworks Ltd E<br>139<br>Officeworks Ltd<br>(S CREDIT : UNABLE TO  | 1106                     | Approved<br>\$368.18 CR<br>S WITHIN TIME FRAM | \$36.82 CR<br>IE( INV 15890 | \$405.00 CF<br>s405.00 CR<br>8806 DELIVERY 2) |
| 19 Nov 2018<br>28470<br>Purchase Book<br>ADULT BOOK    |   | d Lidcombe<br>1106       | Approved<br>\$173.77                          | اب<br>17.38                 | \$191.15<br>\$191.15                          |
| 22 Nov 2018<br>28500<br>Purchase Offic                 | Officeworks 0604<br>190<br>eworks 0604<br>PER FOR EXHIBITION          | Fremantle<br>1106        | Approved<br>\$12.15                           | \$1.22                      | \$13.3<br>\$13.37                             |

| 28 Nov 2018<br>27130<br>Account Fees<br>BANK CHARG | Account Fees<br>139<br>Cc Fp User Fee<br>SES | 1106              | No Appr Req'd<br>\$6.20                          | \$0.62             | \$6.82  | \$6.82 |
|--|--|-------------------|--|--------------------|---------|--------|
| A HOUSE ANGLES                                     | BL KY∜K¥ <del>K</del> R.235                  |                   | Total for this p                                 | period.            | \$1(40) | OF.    |
| W. 2005  |  | (n' -             |  |                    |         |        |
| Cardholder De<br>I declare that all pur            | 11/1/1                                       |                   |  |                    |         |        |
| i decrare mat all pur                              | rcnases wine aumorised                       | or necessarily in | curred on behalf of the compa                    | iny.               | 2       |        |
| Signature  | rchasey wine nothorised                      | or necessarily in | curred on behalf of the compa<br>Dated//_ / _/2_ |                    | -       |        |
|  | 7/11   | or necessarily in |  | iny.<br> -  18     | _       |        |
| Signature  | 7/11   | or necessarily in |  | iny.<br> -<br>  18 |         |        |
| Signature  | 7/11   | or necessaniy in  |  | 1 18               | ,       |        |
| Signature Employee ID: 6 Approved By               | FBB  | Ch_               | Dated <u>// / /2</u>                             | 1 18               | ,       |        |

V#13084

INVE KIDSLIBNOVIS

Die: 28/11/18.

https://www.flexipurchase.com/Reports/report2002.asp?account\_...



Statement Report

FlexiPurchase Account Statement

#### Statement for NAB

Statement Period: 30 Oct 2018 to 28 Nov 2018 Cardholder Name: Stewart Farley

JSKR VISA Purchasing Card (Client Expenses)



| Date<br>GL Code  | Details CC Code Department   | Approval<br>Net      | Receipt<br>Tax | Amount (\$AUD)       |
|--|--|----------------------|----------------|----------------------|
| 29 Oct 2018<br>28520<br>Purchase Wo<br>Halloween sw      | Woolworths 4356 Cottesloe<br>139 1106<br>olworths 4356<br>eels                       | Approved<br>\$41.55  | \$4.15         | \$45.70<br>\$45.70   |
| 30 Oct 2018<br>28520<br>Purchase Wo<br>Halloween sw      |  | Approved<br>\$41.27  | \$4.13         | \$45.40<br>\$45.40   |
| 29 Oct 2018<br>28520<br>Purchase Big<br>Halloween pri    |  | Approved<br>\$120.00 | \$12.00        | \$132.00<br>\$132.00 |
| 29 Oct 2018<br>28471<br>Purchase Big<br>junior book iter |  | Approved<br>\$90.91  | \$9.09         | \$100.00<br>\$100.00 |
| 31 Oct 2018<br>28520<br>Purchase Wo<br>Halloween sup     | Woolworths 4356 Cottesloe<br>139 1106<br>clworths 4356<br>pplies - buns and sausages | Approved<br>s40.24   | \$4.02         | \$44.26<br>\$44.26   |
| 02 Nov 2018<br>28471<br>Purchase Boo<br>Junior book pu   |  | Approved<br>\$439.75 | \$43.98        | \$483.73<br>\$483.73 |
| 05 Nov 2018<br>28471<br>Purchase Boo<br>junior book pur  |  | Approved<br>\$35.09  | \$3.51         | \$38.60<br>\$38.60   |
| 14 Nov 2018<br>28471<br>Purchase Targ<br>Junior book pu  |  | Approved<br>\$115.45 | \$11,55        | \$127.00<br>\$127.00 |
| 15 Nov 2018<br>28520<br>Purchase 123<br>Image purchas    | 123rf Lld Kowloon<br>139 1106<br>rf Lld<br>ses for media production                  | Approved<br>\$63.64  | \$6.36         | \$70.00<br>\$70.00   |
| 15 Nov 2018<br>28471<br>Purchase Boo<br>Junior book pu   |  | Approved<br>\$559.20 | \$55.92        | \$615.12<br>\$615.12 |
| 18 Nov 2018  | Officeworks 0616 O'Connor  | Approved             | (v)            | \$36.94              |

| 150       | 2   |      |
|-----------|-----|------|
| Continue  | D . |      |
| Statement | KC  | port |

https://www.flexipurchase.com/Reports/report2002.asp?account\_...

|       |    | 28520<br>Purchase Offic<br>certificate paper          |  | 1106                  | \$33.58   | \$3.36              | \$36.94              |
|-------|----|---|--|-----------------------|---|---------------------|----------------------|
|       | 22 |   | Eig*bluehost.Com<br>139<br>0 31.87) Eig*bluehost.Com<br>Registration : from 2018-1 | 1106                  | Approved<br>\$44.50<br>omain Privacy Protection | \$0.00<br>from 2018 | \$44.50<br>\$14.50   |
|       | 23 | Nov 2016<br>28471<br>Purchase Bool<br>Junior Book pu  |  | Lidcombe<br>1106      | Approved<br>\$163.77                            | \$16.38             | \$180.15<br>\$180.15 |
|       | 24 | Nov 2018<br>28770<br>Purchase Bunn<br>wheels for JF 1 |  | Peppermint Gr<br>1106 | Approved<br>\$13.72                             | \$1.37              | \$15.09<br>\$15.09   |
| 27130 | 28 |   | Account Fees<br>139<br>Cc Fp User Fee<br>Cc Fp User Fee                            | 1106                  | No Appr Req'd<br>\$6.20                         | <b>\$0.62</b>       | \$6.82<br>\$6.82     |
|       |    |   |  |                       | Total for this                                  | period:             | \$1,985.31           |

| Cardho | dar | Dog | aration |
|--------|-----|-----|---------|
| Carono | aer | Dec | aration |

Employee ID: 63

Approved By

Signature / Signature

Dated 13 / 2 / 20/8

On Completion



# **Ordinary Council Meeting**

8.5.4 – Accounts Paid – January 2019

| EFT No. | Vendor Name                                       | Details                              | EFT Amount | Payment Date |
|---------|---|--------------------------------------|------------|--------------|
| 269     | WESTERN METROPOLITAN REGIONAL COUNCIL             | WASTE DISPOSAL COLLECTIONS DEC 18    | 13,196.92  | 03/01/2019   |
| 269     | SUEZ RECOVERY & RECYCLING (PERTH) PTY LTD         | WASTE REMOVAL SERVICES DEC 18        | 12,412.30  | 03/01/2019   |
| 269     | EASIFLEET   | EMPLOYEE SALARY SACRIFICE DEDUCTIONS | 496.77     | 03/01/2019   |
| 269     | DEBRA BURN  | STAFF REIMBURSEMENT                  | 67.70      | 03/01/2019   |
| 269     | JOSIE SPEIGHT                                     | STAFF REIMBURSEMENT                  | 15.30      | 03/01/2019   |
| 269     | SALARY PACKAGING AUSTRALIA PTY LTD                | EMPLOYEE SALARY SACRIFICE DEDUCTIONS | 368.89     | 03/01/2019   |
| 269     | CM TAIT   | STAFF REIMBURSEMENT                  | 38.88      | 03/01/2019   |
| 270     | AUSTRALIA POST                                    | POSTAGE DEC 2018                     | 326.70     | 10/01/2019   |
| 270     | WESTERN METROPOLITAN REGIONAL COUNCIL             | WASTE DISPOSAL COLLECTIONS DEC 18    | 11,365.64  | 10/01/2019   |
| 270     | WILSON SECURITY                                   | BUILDING SECURITY DEC 2018           | 158.95     | 10/01/2019   |
| 270     | ROCKWATER PTY LTD                                 | GROUNDWATER MONITORING DEC 18        | 1,052.59   | 10/01/2019   |
| 270     | CONSTRUCTION TRAINING FUND                        | BCITF LEVY OCT-DEC 18                | 6,289.25   | 10/01/2019   |
| 270     | CHARLES SERVICE COMPANY                           | CLEANING SERVICES DEC 18             | 5,088.40   | 10/01/2019   |
| 270     | OPEN SYSTEMS TECHNOLOGY PTY LTD (COUNCIL FIRST)   | COUNCILFIRST SERVICES                | 4,966.50   | 10/01/2019   |
| 270     | CIVICA PTY LTD                                    | DIGITAL ASSET STORAGE                | 336.27     | 10/01/2019   |
| 270     | BUNNINGS TRADE                                    | HARDWARE AND TOOLS                   | 151.61     | 10/01/2019   |
| 270     | DORMAKABA AUSTRALIA PTY LTD                       | ADMINISTRATION BUILDING MAINTENANCE  | 220.00     | 10/01/2019   |
| 270     | WESTERN AUSTRALIAN LOCAL GOVERNMENT ASSOC (WALGA) | WALGA LG FORUM                       | 65.00      | 10/01/2019   |
| 270     | CTI COURIERS                                      | LIBRARY FREIGHT                      | 295.09     | 10/01/2019   |
| 270     | ABCO PRODUCTS PTY LTD                             | PUBLIC FACILITY SUPPLIES             | 656.61     | 10/01/2019   |
| 270     | ADS - ADVERTISING DESIGN SERVICE                  | COMMUNITY EVENT MARKETING            | 550.00     | 10/01/2019   |
| 270     | WA TREASURY CORPORATION                           | LOAN GARAUNTEE FEE                   | 2,778.22   | 10/01/2019   |
| 270     | SUNNY SIGN COMPANY PTY LTD                        | PARKS AND PARKING SIGNAGE            | 467.50     | 10/01/2019   |
| 270     | PAV - PERTH AUDIO VISUAL                          | EVENT EQUIPMENT HIRE                 | 5,992.93   | 10/01/2019   |
| 270     | TOWN OF MOSMAN PARK                               | EVENT CONTRIBUTION                   | 286.22     | 10/01/2019   |
| 270     | COATES HIRE OPERATIONS PTY LTD                    | EVENT EQUIPMENT HIRE                 | 1,508.10   | 10/01/2019   |
| - 270   | ST JOHN AMBULANCE WA LTD                          | EVENT COMMUNITY SAFETY SERVICES      | 207.90     | 10/01/2019   |
| 270     | GREAT SOUTHERN TOYOTA                             | PLANT AND EQUIPMENT PURCHASES        | 1,750.00   | 10/01/2019   |
| 270     | ANNE YARDLEY                                      | LIBRARY LOCAL HISTORY                | 555.00     | 10/01/2019   |
| 270     | BY WORD OF MOUTH CATERING                         | CATERING FOR MEETING 18/12/18        | 418.00     | 10/01/2019   |
| 270     | PICTON PRESS                                      | EVENT MARKETING                      | 559.08     | 10/01/2019   |
| 270     | PRESBYTERIAN LADIES COLLEGE (PLC)                 | BOND REFUND                          | 254.66     | 10/01/2019   |

| FT No. Vendor Name                                  | Details                                      | EFT Amount | Payment Date |
|---|--|------------|--------------|
| 270 ESTATE OF BRUCE CAMPBELL                        | BOND REFUND                                  | 9,000.00   | 10/01/2019   |
| 270 HALL CHADWICK                                   | BOND REFUND                                  | 1,000.00   | 10/01/2019   |
| 270 COLGAN INDUSTRIES                               | BOND REFUND                                  | 1,000.00   | 10/01/2019   |
| 270 BUILDING COMMISSION                             | BSL LEVIES OCT-DEC 2018                      | 4,672.50   | 10/01/2019   |
| 271 PROFESSIONAL PC SUPPORT PTY LTD (PPS)           | LIBRARY MANAGED IT SERVICES JAN 2018         | 5,733.77   | 22/01/2019   |
| 271 WESTERN METROPOLITAN REGIONAL COUNCIL           | WASTE DISPOSAL COLLECTIONS JAN 2018          | 11,398.09  | 22/01/2019   |
| 271 ACURIX NETWORKS PTY LTD                         | LIBRARY WIFI JANUARY 2018                    | 368.50     | 22/01/2019   |
| 271 OPEN SYSTEMS TECHNOLOGY PTY LTD (COUNCIL FIRST) | IT SUPPORT                                   | 118.25     | 22/01/2019   |
| 271 SUEZ RECOVERY & RECYCLING (PERTH) PTY LTD       | WASTE REMOVAL SERVICES DEC 18                | 285.65     | 22/01/2019   |
| 271 WINC AUSTRALIA PTY LTD                          | STATIONERY                                   | 450.17     | 22/01/2019   |
| 271 BUNNINGS TRADE                                  | HARDWARE AND TOOLS                           | 491.39     | 22/01/2019   |
| 271 HERITAGE TREE SURGEONS                          | STREET TREE MAINTENANCE                      | 9,768.00   | 22/01/2019   |
| 271 CREATION LANDSCAPE SUPPLIES                     | OFFICE LANDSCAPING SUPPLIES                  | 723.60     | 22/01/2019   |
| 271 AUSTRALIAN TAXATION OFFICE                      | BAS DECEMBER 2018 - PAYG FBT                 | 35,997.00  | 22/01/2019   |
| 271 ENVIRO SWEEP PTY LTD (EWCS)                     | CONTRACT ROAD SWEEPING DEC 18                | 1,147.30   | 22/01/2019   |
| 271 VANESSA OBRIEN                                  | STAFF REIMBURSEMENT                          | 39.95      | 22/01/2019   |
| 271 ABCO PRODUCTS PTY LTD                           | PUBLIC FACILITY SUPPLIES                     | 490.16     | 22/01/2019   |
| 271 TASSIE DEVIL LINEMARKING                        | LINEMARKING SERVICE                          | 192.50     | 22/01/2019   |
| 271 WESTBOOKS                                       | LIBRARY BOOK STOCK                           | 270.59     | 22/01/2019   |
| 271 SHINE COMMUNITY SERVICES                        | CONTRIBUTION 01/01/19-30/06/19               | 9,330.70   | 22/01/2019   |
| 271 RSEA SAFETY PTY LTD                             | PROTECTIVE WORKWEAR                          | 183.64     | 22/01/2019   |
| 271 GREAT SOUTHERN TOYOTA                           | VEHICLE REGISTRATION                         | 414.75     | 22/01/2019   |
| 271 PERTH SAND SUPPLIES                             | PARKS LANDSCAPING SUPPLIES                   | 3,733.40   | 22/01/2019   |
| 271 ASSET INFRASTRUCTURE MANAGEMENT                 | INFRASTRUCTURE ASSET EVALUATIONS             | 7,150.00   | 22/01/2019   |
| 271 LSV BORRELLO LAWYERS                            | LEGAL FEES                                   | 13,745.75  | 22/01/2019   |
| 271 SALARY PACKAGING AUSTRALIA PTY LTD              | EMPLOYEE SALARY SACRIFICE DEDUCTIONS         | 368.89     | 22/01/2019   |
| 271 McLEODS BARRISTERS & SOLICITORS                 | LEGAL FEES                                   | 3,210.35   | 22/01/2019   |
| 271 IRON MOUNTAIN AUSTRALIA GROUP PTY LTD (RECALL)  | EXTERNAL RECORDS MANAGEMENT JAN 18           | 103.05     | 22/01/2019   |
| 271 PHIL JOHNSON PLUMBING & GAS                     | LIBRARY BUILDING MAINTENANCE                 | 276.00     | 22/01/2019   |
| 271 WORMALD   | FIRE AND SAFETY MAINTENANCE                  | 110.00     | 22/01/2019   |
| 271 CLEAN CITY GROUP PTY LTD                        | BIN SERVICE, BBQ & PUBLIC TOILET MAINTENANCE | 5,280.00   | 22/01/2019   |
| 271 BUILDING COMMISSION                             | BSL LEVY                                     | 56.65      | 22/01/2019   |

| EFT No. | Vendor Name                              | Details                                      | EFT Amount | Payment Date |
|---------|--|--|------------|--------------|
| 271     | FUJI XEROX                               | LIBRARY PRINTING EXPENSES                    | 2,981.86   | 22/01/2019   |
| 272     | PROFESSIONAL PC SUPPORT PTY LTD (PPS)    | LIBRARY MANAGGED IT - FEBRUARY 2019          | 5,733.77   | 29/01/2019   |
| 272     | WESTERN METROPOLITAN REGIONAL COUNCIL    | WASTE DISPOSAL JAN 2018, CONTRIBUTION        | 4,933.21   | 29/01/2019   |
| 272     | EASIFLEET                                | EMPLOYEE SALARY SACRIFICE DEDUCTIONS         | 496.77     | 29/01/2019   |
| 272     | WINC AUSTRALIA PTY LTD                   | LIBRARY STATIONERY                           | 111.54     | 29/01/2019   |
| 272     | BUTLER SETTINERI (AUDIT) PTY LTD         | FINAL AUDIT FEE FOR 2017/18                  | 1,870.00   | 29/01/2019   |
| 272     | TEMPTATIONS CATERING                     | CATERING                                     | 240.21     | 29/01/2019   |
| 272     | BEE ADVICE                               | TREAT BEE HIVE AT DEPOT                      | 160.00     | 29/01/2019   |
| 272     | SUNNY SIGN COMPANY PTY LTD               | STREET SIGN                                  | 330.00     | 29/01/2019   |
| 272     | NAPOLEON PAPIER & CO                     | LIBRARY MAGAZINES                            | 230.45     | 29/01/2019   |
| 272     | CATE PATTISON RESEARCH SERVICES          | ORAL HISTORY CONSULTING                      | 1,500.00   | 29/01/2019   |
| 272     | PJ & CA CONTRACTING                      | PLAYGROUND MAINTENANCE                       | 2,365.00   | 29/01/2019   |
| 272     | SALARY PACKAGING AUSTRALIA PTY LTD (SPA) | EMPLOYEE SALARY SACRIFICE DEDUCTIONS         | 10.54      | 29/01/2019   |
| 272     | COOL RUNNINGS PTY LTD                    | AUSTRALIA DAY - COOL ROOM HIRE               |            | 29/01/2019   |
| 272     | LANDGATE                                 | VALUATIONS                                   | 182.56     | 29/01/2019   |
| 272     | CLEAN CITY GROUP PTY LTD                 | BIN SERVICE, BBQ & PUBLIC TOILET MAINTENANCE | 3,564.00   | 29/01/2019   |
|         |  | TOTAL EFT's                                  | 225,109.09 |              |

| EFT No. | Vendor Name                  | Details           | EFT Amount | Payment Date |
|---------|------------------------------|-------------------|------------|--------------|
| T001    | EUROZ SECURITIES             | BOND REFUND       | 550.00     | 22/01/2019   |
| T001    | OWSTEN NOMINEES NO 2 PTY LTD | BOND REFUND       | 10,000.00  | 22/01/2019   |
| T001    | WA INSOLVENCY                | BOND REFUND       | 1,000.00   | 22/01/2019   |
| T001    | HQ ADVISORY                  | BOND REFUND       | 1,000.00   | 22/01/2019   |
| T001    | GIORGI ARCHITECTS & BUILDERS | BOND REFUND       | 2,000.00   | 22/01/2019   |
| T001    | RJC CONSTRUCTIONS PTY LTD    | BOND REFUND       | 2,000.00   | 22/01/2019   |
| T001    | CAMBUILD                     | BOND REFUND       | 1,000.00   | 22/01/2019   |
| T001    | JONES LANG LASALLE (JLL)     | BOND REFUND       | 1,000.00   | 22/01/2019   |
| T001    | ICS AUSTRALIA PTY LTD        | BOND REFUND       | 1,000.00   | 22/01/2019   |
| T001    | BADGE CONSTRUCTIONS          | BOND REFUND       | 1,000.00   | 22/01/2019   |
|         |                              | TOTAL TRUST EFT's | 20,550.00  |              |

| Chq. No. | Payee                       | Details       | Chq. Amount | Payment Date |
|----------|-----------------------------|---------------|-------------|--------------|
| 413      | FAIRWEATHER AND SON PTY LTD | BOND REFUND   | 2,000.00    | 11/01/2019   |
| 414      | MR. P FAIRWEATHER           | BOND REFUND   | 1,000.00    | 11/01/2019   |
| 415      | PETTY CASH                  | REIMBURSEMENT | 138.10      | 24/01/2019   |
|          |                             | TOTAL CHEQUES | 3,138.10    |              |

| Chq. No. | Payee          | <b>Details</b>      | Chq. Amount | Payment Date |
|----------|----------------|---------------------|-------------|--------------|
| 400201   | ZORZI BUILDERS | BOND REFUND         | 2,000.00    | 21/01/2019   |
|          |                | TOTAL TRUST CHEQUES | 2,000.00    |              |

| DD No. | Vendor Name                                | Details              | DD Amount | Payment Date |
|--------|--|----------------------|-----------|--------------|
| BPAY7  | TELSTRA CORPORATION LIMITED                | TELEPHONE/DATA       | 69.90     | 03/01/2019   |
| BPAY8  | TELSTRA CORPORATION LIMITED                | TELEPHONE/DATA       | 140.00    | 03/01/2019   |
| BPAY9  | TELSTRA CORPORATION LIMITED                | TELEPHONE/DATA       | 1,638.33  | 03/01/2019   |
| BPAY10 | ALINTA ENERGY                              | GAS                  | 36.85     | 23/01/2019   |
| BPAY11 | TELSTRA CORPORATION LIMITED                | TELEPHONE/DATA       | 64.99     | 23/01/2019   |
| BPAY12 | DEPARTMENT OF TRANSPORT (VEHICLE SERVICES) | VEHICLE REGISTRATION | 375.50    | 23/01/2019   |
| BPAY13 | TELSTRA CORPORATION LIMITED                | TELEPHONE/DATA       | 24.99     | 24/01/2019   |
| BPAY14 | WATER CORPORATION                          | WATER                | 947.97    | 24/01/2019   |
| BPAY15 | WATER CORPORATION                          | WATER                | 103.19    | 24/01/2019   |
| BPAY16 | WATER CORPORATION                          | WATER                | 162.16    | 24/01/2019   |
| BPAY17 | WEST AUSTRALIAN NEWSPAPERS                 | SUBSCRIPTION         | 106.80    | 29/01/2019   |
| BPAY18 | TELSTRA CORPORATION LIMITED                | TELEPHONE EXPENSES   | . 34.95   | 29/01/2019   |
|        |  | TOTAL BPAY PAYMENTS  | 3,705.63  |              |

| DD No.  | Vendor Name          | Details                         | DD Amount | Payment Date |
|---------|----------------------|---------------------------------|-----------|--------------|
| DD00039 | WESTNET PTY LTD      | WATER                           | 75.89     | 02/01/2019   |
| DD00040 | SYNERGY              | ELECTRICITY                     | 4,126.50  | 04/01/2019   |
| DD00041 | SHIRE CREDIT CARDS   | SEE DETAILED CREDIT CARD REPORT | 6,284.83  | 08/01/2019   |
| DD00042 | SYNERGY              | ELECTRICITY                     | 32.80     | 18/01/2019   |
| DD00043 | BP AUSTRALIA LIMITED | FUEL                            | 1,211.07  | 21/01/2019   |
| DD00044 | SYNERGY              | ELECTRICITY                     | 3,078.90  | 23/01/2019   |
| DD00045 | SYNERGY              | STREET LIGHTING POWER           | 3,888.50  | 30/01/2019   |
|         |                      | TOTAL DIRECT DEBITS             | 18,698.49 |              |


Vendor - 3084 ROPH - KIDSLIB DEC18 Date - 28/12/18.



FlexiPurchase Account Statement

#### Statement for NAB

JSKR VISA Purchasing Card (Client Expenses)





| GH WATE  | Details<br>create personent   | Approval<br>Net                          | Receipt<br>To: | Ambun    | ((SAUID) |    |
|--|---|--|----------------|----------|----------|----|
| 04 Dec 2018<br>20520<br>Purchase Big<br>Christmas Tro    |   | Approved<br>\$93.82                      | \$9.3\$        | \$103.20 | \$103,20 | -  |
| 04 Dec 2018<br>29471<br>Purchase Big<br>junior book pu   |   | Approved<br>\$133.64                     | \$13.36        | 5247.00  | \$147,00 | -  |
| 05 Dec 2018<br>29471<br>Purchase Boo<br>Junior Books (   | Booktopia Ply Ltd Lidcombe<br>139 1106<br>ktopia Ply Ltd<br>purchases                                 | Approved<br>\$203.66                     | \$20,39        | \$224.25 | \$224.25 | /  |
| 10 Dec 2018<br>28520<br>Purchase Offic<br>promotional p  | Officeworks 0516 O'Connor<br>139 1106<br>cworks 0516<br>hotou for parents for end of year event       | Approved<br>\$12,36                      | \$1,24         | \$13.50  | \$13.60  | 1  |
| Dec 2018<br>2/250<br>Purchase Offic<br>paper A3 for k    | Officeworks 0816 O'Connor<br>139 1106<br>reworks 0616<br>ids Christmas event                          | Approved<br>s46.91                       | \$4.64         | \$\$1,05 | \$51,05  | -  |
| 11 Dec 2018<br>28520<br>Purchase Woo<br>Christmas Iolli  | Woolworths 4356 Cattesiae<br>139 1106<br>silvorths 4356<br>es for Santa story time                    | Approved<br>\$55,45                      | \$5.55         | \$61.00  | \$61.00  | /  |
| 11 Dec 2018<br>28520<br>Puichase Offic<br>Promotional ai | Officeworks 0516 O'Connor<br>139 1106<br>eworks 0516<br>nd of year photos for parents                 | Approved<br>\$10.18                      | \$1.02         | 511,20   | \$11.20  | /  |
| 3 Dec 2018<br>20520<br>Purchase Offic<br>Photos for end  | Officeworks 0816 O'Connor<br>139 L106<br>eworks 0616 .<br>of year kids program - storytime / baby ri  | Approved<br>510.91<br>hyme time          | \$1.09         | \$12.00  | \$12,00  | /  |
|  | Elizabeths Bookshop Fremanti<br>139 1106<br>beths Bookshop<br>rases JK purchases in store - Fremantie | e Approved<br>\$113.14                   | \$11.51        | 5124.45  | 5124 45  | /  |
| 7 Dec 2018<br>28520<br>Purchase Bunn<br>dowling for ohn  | Bunnings 391000 Peppermint 0<br>139 1106<br>nings 391000<br>Istmas banner graft                       | F Approved<br>\$51,80                    | \$5.16         | \$55.98  | \$55,98  | -  |
|  | Account Fees  | 12 C 1 1 1 1 1 1 1 1 1 1 1 1 1 1 1 1 1 1 |                | -        |          | ō. |

Account Fees Cc Fp User Fee Account Fees Cc Fp User Fee

neilliolder Declaration

Cardholder Declaration

Employee ID: 63

Approved By

Dated /41 / 1 /9

On Completion

Signature



Venulor - 3084 Det # - ADULTLIB DECTS Dute - 28/12/18


FlexiPurchase Account Statement

#### Statement for NAB

Statement Period: 29 Nov 2018 to 28 Dec 2018

Cardholder Name: Lance Hopkinson

ance Hopkinson





JSKR VISA Purchasing Card (Client Expenses)

| Details<br>(CC.Code                   | Department   | Approval<br>Net  | Receip    | THE RESERVE OF THE PARTY OF THE | AL AND THE PERSON NAMED IN   |
|---------------------------------------|--|--|-----------|--|--|
| 139                                   | 5777000<br>1106  | Approved<br>\$10.88 CR   | \$1.09 CR | and the second second  | 11.97 CR   |
| 139                                   | Lidcombe<br>1106   | Approved<br>\$288.45   | \$28.85   | \$317.30   | \$317,30   |
| 139                                   | Lidcombe<br>1106   | Approved<br>\$358,55   | \$35.8S   | \$394.40   | \$394.40   |
| 139                                   | 5777000<br>1106  | Approved<br>s228.52  | \$22.85   | \$251.37   | \$251.37   |
| 119<br>a Dame                         | antle<br>1106  | Approved<br>\$200,00   | \$20.00   | \$220.00   | \$220.00   |
| 139                                   | 5777000<br>1106  | Approved<br>5200,74  | \$20.07   | \$220.81   | \$220.81   |
| 139                                   | Lidcombe<br>1106   | Approved<br>s200.00  | \$20.00   | \$220.00   | \$220,00   |
| Account Fees<br>190<br>Cc Fp User Fee | 1106   | No Appr Req'd<br>\$6.20  | \$0.63    | \$6.82   | \$6.82   |
|                                       | Jbhifi.Com.Au 039 139 er Jbhifi.Com.Au  Booktopia Pty Ltd 139 ktopia Pty Ltd 139 ktopia Pty Ltd 139 ktopia Pty Ltd 139 ktopia Pty Ltd Jbhifi.Com.Au 039 139 fi.Com.Au  Notre Dame Frema 119 a Dame Slndy) Jbhifi.Com.Au 039 139 fi.Com.Au  Booktopia Pty Ltd 139 fi.Com.Au  Account Fees | Jbhifi.Com.Au 0395777000 139 1105 ar Jbhifi.Com.Au  Booktopia Pty Ltd Lidcombe 139 1106 ktopia Pty Ltd Lidcombe 139 1106 ktopia Pty Ltd Lidcombe 139 1106 ktopia Pty Ltd  Jbhifi.Com.Au 0395777000 139 1106 n Dame Fremantle 119 1106 a Dame Sindy)  Jbhifi.Com.Au 0395777000 139 1106 n Dame Sindy)  Jbhifi.Com.Au 0395777000 139 1106 n Dame Sindy)  Jbhifi.Com.Au 0395777000 139 1106 n Com.Au  Booktopia Pty Ltd Lidcombe 139 1106 Account Fees 190 1106 |           | Department   Dep   | Department   Dep |

Cardholder Declaration

Employee D: 60

Approved By

Page 1 of 2



Vendor-3084 16+# - MLSDEC18 Date - 28/12/18

FlexiPurchase Account Statement

#### Statement for NAB

Statement Period: 29 Nov 2018 to 28 Dec 2018
Cardholder Name: Debra Burn





| Date<br>GLCode  | Details<br>CG Code           | Department            | Approval<br>Net         | Receip                 | t Amount          | (\$AUD)  |
|---|------------------------------|-----------------------|-------------------------|------------------------|-------------------|----------|
| 28 Nov 2018<br>28550<br>Purchase (USD<br>Website securit<br>ABN: 20130398 | 1,54) Eig*bluchest.Com       | 388-4014678<br>1106   | Approved<br>\$2,15      | 50.00                  | \$2.15            | \$2.15   |
| 29 Nov 2018<br>28550<br>Purchase (USD<br>Website securit<br>ABN: 2013039  | 95.88) Eig*bluehost.Com<br>/ | 1106                  | Approved<br>\$132.78    | IV1<br>\$0.00          | \$132.78          | \$132.78 |
| 01 Dec 2018<br>28550<br>Purchase West<br>Domain renews                    | net .                        | 1106                  | Approved<br>\$54,55     | (v)<br>\$5,45          | \$60.00           | \$60,00  |
| 06 Dec 2018<br>27180<br>Purchase Wane<br>Quokka subscri                   | wadil                        | e Park<br>1106        | Approved<br>\$32,22     | Yi<br> \$3.22          | \$35.44           | \$35.44  |
| 15 Dec 2018<br>28545<br>Purchase Adob<br>Software licenc<br>ABN: 9805591  | a Creative Cloud<br>a        | ud 1800614863<br>1106 | Approved<br>\$39.99     | [☑]<br>\$4.00          | ¢43.99            | \$43.99  |
| 17 Dec 2018<br>28360<br>Purchase Coles<br>Petrol for 1DW                  | Express 6921                 | 1 Palmyra<br>1106     | Approved<br>\$48,42     | I <u>√</u> [<br>\$4,84 | \$53.26           | \$53,26  |
| 18 Dec 2018<br>28770<br>Purchase Mosn<br>Hospitality expe                 |                              | 1106                  | Approved<br>\$14,08     | ( <u>√</u><br>\$1.41   | \$15,49           | \$15.49  |
| 28 Dec 2018<br>27130<br>Account Fees C<br>Credit card fee                 |                              | 1106                  | No Appr Req'd<br>\$6.20 | 50,62                  | \$6.82            | \$6.82   |
| 27 Dec 2018<br>27180<br>Credit Voucher<br>Refund due to                   |                              | e Park<br>1105        | Approved<br>\$25.07 CR  | \$2.51 CR              | \$2<br>\$27,58 CR | 7.58 CR  |

Cardholder Declaration

Page 1 of 2

| Signature XD Kigu                            |   |
|--|---|
| Employee ID: 51                              |   |
| Approved By                                  | 1 1 19  |
| Signature /////                              | Dated /   |
| On Completion                                |   |
| ALL Receipts should be attached to this form | and then forwarded to your P-Card Administrator |

Page 2 of 2



Vendor - 3084 Ref - CEODEC18 Date - 28/12/18 Portreg - 08/01/19

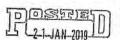
FlexiPurchase Account Statement

#### Statement for NAB

Statement Period: 29 Nov 2018 to 28 Dec 2018

Cardholder Name: Donald Burnett

JSKR VISA Purchasing Card (Client Expenses)



|   | 1.1          |
|---|--------------|
| 1 | The state of |
| 1 | - B          |
| ı | ~            |

| Details CC Code Department   | Approval<br>Net                    | Receipt<br>Tex                  | Amount (\$AUD)  |
|--|------------------------------------|---------------------------------|---|
|  | Approval Reg'd<br>\$21.23          |                                 | \$23.35<br>\$23.35  |
|  | Approval Req'd<br>\$19,64          | <u>√</u><br>\$1.96              | \$21.60<br>\$21,60  |
|  | Approval Req'd<br>\$294.68         | √<br>\$29,47                    | \$324.15<br>\$324.15  |
| Coles 0392 Mosman Park   | Approval Req'd<br>\$227.27         | \$22,73                         | \$250.00<br>\$250.00  |
| 190 0401<br>shed Markel Ply  | Approval Req'd<br>\$341.72         | \$34.17                         | \$375,89<br>\$375,89  |
| Coles 0392 Mosman Park<br>190 0403<br>s 0392<br>27/40 - 0403 - 139   | Approval Req'd<br>\$227.27         | (√)<br>\$22,73                  | \$250.00<br>\$250.00  |
|  | Approval Req'd<br>\$9.09           | √ <br>\$0,91                    | \$10.00<br>\$10.00  |
| and the second of the second o | t Approval Req'd                   | V                               | \$38.99   |
| 190 0401   | \$35,45                            | \$3.54                          | \$38.99   |
| Account Fees 190 0403 CC Fp User Fee  ** 27/30 ~0403 ~ /90   | No Appr Req'd<br>\$6.20            | \$0.62                          | \$6.82<br>\$6.82  |
|  | Woolworths 4356 Cottesloe 190 0403 | Woolworths 4356 Cottesloe   190 | CC Gode   Denatificats   Den |

#### Cardholder Declaration

I declare that all purchases were authorised or necessarily incurred on behalf of the company.

Page 1 of 2



Vendor - 3084 Ret - M\$5DEZ18 Dare - 28/12/18 Porting - 8/01/19

FlexiPurchase Account Statement

#### Statement for NAB

Statement Period: 29 Nov 2018 to 28 Dec 2018 Cardholder Name: Donovan Norgard



JSKR VISA Purchasing Card (Client Expenses)

| Date<br>GL Code                                   | <u>Detalls</u><br><u>CC Code</u>                                     | Department            | Approval<br>Net   | Receipt      | Amount<br>Gross |          |
|---|--|-----------------------|---|--------------|-----------------|----------|
| 28 Nov 2018<br>28830<br>Purchase 1<br>Tinting for | 129  | ne Park<br>1404       | Approved<br>\$237,27  | \$22.73      | \$250.00        | \$250,00 |
| 04 Dec 2018<br>28845<br>Purchase 0<br>Stationery  | 129<br>officeworks 0604  | Fremantle<br>1403     | Approved<br>\$7,27  | \$0.73       | \$8.00          | \$8.00   |
| 04 Dec 2018<br>28845<br>Purchase C<br>Statlonery  | Officeworks 0604<br>129<br>officeworks 0604<br>or Depot              | Fremantle<br>1403     | Approved<br>\$46.29   | 54.63        | \$50.92         | \$50.92  |
|   | Officeworks 0601<br>129<br>fficeworks 0601<br>net for Depot          | E Victoria Pk<br>1403 | Approved<br>\$317.27  | \$31.73      | \$349,00        | \$349.00 |
| 10 Dec 2018<br>28845<br>Purchase C<br>Statlonery  | Officeworks 0616<br>129<br>fficeworks 0616<br>or Depot               | O'Connor<br>1403      | Approved<br>\$71.85   | \$7,19       | \$79.04         | \$79.04  |
|   | Perth Tactiles Pty<br>129<br>erth Tacilles Pty L<br>aintenance items | L Jandakot<br>0403    | Approved<br>\$815.16  | √ <br>581.52 | \$896,68        | \$896.68 |
|   | Account Fees 129 es Go Fp User Fee count fees Dec 2018               | 1104                  | No Appr Req'd<br>\$6,20   | \$0.62       | \$6.82          | \$6.82   |
| A MARKET  | week /   |                       | Total for this pe   | riod:        | \$1,640         | 46       |
|   | Declaration<br>purchases were authorised                             | or necessarily inc    | urred on behalf of the condition of the | 1 20         |                 |          |
|   | on   |                       |   |              |                 |          |

Page | of 2


# Ordinary Council Meeting Attachments

#### 26 February 2019

1/23/2019

Statement Report





FlexiPurchase Account Statement

Statement for NAB

Statement Period: 29 Nov 2018 to 28 Dec 2018 Cardholder Name: Paul Rawlings

JSKR VISA Purchasing Card (Client Expenses)



| ि होता<br>स्त्री किया                                  | Or Con   | Department            | Tevanggi<br>Fti            | Bea. And<br>Tac | function ( city)     |
|--|--|-----------------------|----------------------------|-----------------|----------------------|
| 18 Dec 2018<br>27140<br>Purchase 199<br>Farewell press | 1991 Skateshoj<br>139<br>1 Skateshop<br>ant for long term staff mi | 0403                  | Approval Reg'd<br>\$181.82 | \$18.18         | \$200,00<br>\$200,00 |
| 21 Dec 2018<br>28830<br>Purchase Dun<br>Service on MD  |  | Victoria Park<br>0403 | Approval Req'd<br>\$243.00 | \$24.30         | \$267.30<br>\$267.30 |
|  | Account Fees 129 Cc Fp User Fee December 2018                      | 0403                  | No Appr Req'd<br>56.20     | \$0.62          | \$6.82<br>\$6.82     |
|  | of tweether tournessess  | - I                   | Tritul for the             | orviod.         | 77 12                |

| Cardho | der | Dec | lara | tion |
|--------|-----|-----|------|------|
|        |     |     |      |      |

I declare that all purchases were author Signature

Employee ID: 24

Approved By

Signature

On Completion

ALL Receipts should be attached to this form and then forwarded to your P-Card Administrator



Vendor - 3054 Rof # - MCSDEC182 Date - 28/12/18 Post - 08/10/19

FlexiPurchase Account Statement

#### Statement for NAB

Statement Period: 29 Nov 2018 to 28 Dec 2018

Cardholder Name: Paul Rawlings

JSKR VISA Purchasing Card (Client Expenses)



| R Nov 2018            | Account Fees                                       |      | No Appr Reg'd     | Tax     | Gioss<br>\$110.00 |
|-----------------------|--|------|-------------------|---------|-------------------|
| 27130<br>Account Fees | 129<br>Cc Maintenance Fee<br>account fees Nov 2018 | 0403 | \$100,00          | \$10.00 | \$110,00          |
| 可進度。為何                |  |      | Total for this pe | riod:   | \$110,00          |

Employee ID: 24

Approved By

Signature M/ //

Dated 15, 1, 19

On Completion

ALL Receipts should be attached to this form and then forwarded to your P-Card Administrator



# **Ordinary Council Meeting**

8.5.5 - Matters for Information and Noting

## **DEVELOPMENT SERVICES STATS DECEMBER 2018/JANUARY 2019**

|             | <b>Building Perm</b>   | its Issued  | Parking Infrin  | gments - up to 24   | /01  |  |
|-------------|--|---|---|---|--|--|
| Date Issued | Property Address   | Building Work   | Date Issued   | Location  | Va   | lue  |
| 13/12/2018  | 2 McNeil Street  | Occupency Permit  | 01/06/2019  | The Esplanade   | \$   | 35.00  |
| 14/12/2018  | 14 McNeil Street   | Playground  | 15/01/2019  | Hobb's Place  | \$   | 35.00  |
| 20/12/2018  | 34 Keane Street  | Retaning Wall   | 12/12/2018  | Leake Street  | \$   | 45.00  |
| 21/12/2018  | 19 Johnston Street   | Additions and Alterations   | 20/12/2018  | Forrest Street  | \$   | 45.00  |
| 21/12/2018  | 550 Stirling Highway   | Shed  | 20/12/2018  | Leake Street  | \$   | 45.00  |
| 12/06/2018  | 5/1B McNeil Street   | Store Room  | 01/04/2019  | Johnston Street   | \$   | 35.00  |
| 22/01/2019  | 40 Leake Street  | Pool  | 01/04/2019  | McNeil Street   | \$   | 40.00  |
| 22/01/2019  | 33R Keane Street   | Demolition  | 24/01/2019  | The Esplanade   | \$   | 45.00  |
| 31/01/2019  | 33R Keane Street   | Additions and Alterations   | 24/01/2019  | View Street   | \$   | 45.00  |
|             |  |   | 01/04/2019  | McNeil Street   | \$   | 40.00  |
|             |  |   | 01/04/2019  | Keane Street  | \$   | 45.00  |
|             |  |   | Total   |   | \$   | 455.00   |
|             | 13/12/2018<br>14/12/2018<br>20/12/2018<br>21/12/2018<br>21/12/2018<br>12/06/2018<br>22/01/2019<br>22/01/2019 | Date Issued Property Address 13/12/2018 2 McNeil Street 14/12/2018 14 McNeil Street 20/12/2018 34 Keane Street 21/12/2018 19 Johnston Street 21/12/2018 550 Stirling Highway 12/06/2018 5/1B McNeil Street 22/01/2019 40 Leake Street | 13/12/2018 2 McNeil Street Occupency Permit 14/12/2018 14 McNeil Street Playground 20/12/2018 34 Keane Street Retaining Wall 21/12/2018 19 Johnston Street Additions and Alterations 21/12/2018 550 Stirling Highway Shed 12/06/2018 5/1B McNeil Street Store Room 22/01/2019 40 Leake Street Pool 22/01/2019 33R Keane Street Demolition | Date Issued         Property Address         Building Work         Date Issued           13/12/2018         2 McNeil Street         Occupency Permit         01/06/2019           14/12/2018         14 McNeil Street         Playground         15/01/2019           20/12/2018         34 Keane Street         Retaining Wall         12/12/2018           21/12/2018         19 Johnston Street         Additions and Alterations         20/12/2018           21/12/2018         550 Stirling Highway         Shed         20/12/2018           12/06/2018         5/1B McNeil Street         Store Room         01/04/2019           22/01/2019         40 Leake Street         Pool         01/04/2019           22/01/2019         33R Keane Street         Demolition         24/01/2019           31/01/2019         33R Keane Street         Additions and Alterations         24/01/2019           01/04/2019         01/04/2019 | Date Issued Property Address Building Work Occupency Permit 01/06/2019 The Esplanade 14/12/2018 14 McNeil Street Playground 15/01/2019 Hobb's Place 20/12/2018 34 Keane Street Retaning Wall 12/12/2018 Leake Street 21/12/2018 550 Stirling Highway Shed 20/12/2018 550 Stirling Highway 12/06/2018 5/1B McNeil Street Store Room 01/04/2019 Johnston Street 22/01/2019 40 Leake Street Pool 01/04/2019 McNeil Street 22/01/2019 33R Keane Street Demolition 24/01/2019 The Esplanade 24/01/2019 The Esplanade 24/01/2019 WcNeil Street 01/04/2019 McNeil Street 01/04/2019 McNeil Street 01/04/2019 Keane Street 01/04/2019 Keane Street | Date Issued Property Address Building Work  13/12/2018 2 McNeil Street Occupency Permit  14/12/2018 14 McNeil Street Playground  20/12/2018 34 Keane Street Retaning Wall  21/12/2018 19 Johnston Street Additions and Alterations  21/12/2018 550 Stirling Highway Shed  12/06/2018 5/1B McNeil Street Store Room  22/01/2019 40 Leake Street Pool  22/01/2019 33R Keane Street Demolition  31/01/2019 33R Keane Street Additions and Alterations  31/01/2019 33R Keane Street Street Store Room  31/04/2019 WcNeil Street Store Room  24/01/2019 View Street Street Street Store Room  24/01/2019 WcNeil Street Street Street Street Store Room  24/01/2019 WcNeil Street Street Street Street Street Store Room  31/04/2019 WcNeil Street |

#### **Planning Approvals**

| Application  |                    |  |                  |
|--------------|--------------------|--|------------------|
| Number       | <b>Date Issued</b> | Officer or council delegated authority | Location         |
|              |                    |  | 33 McNeil        |
| DA2018/00033 | 20/12/2018         | Council                                | Street           |
| DA2018/00036 | 20/12/2018         | Council                                | 34 Keane         |
|              |                    |  | 488-490 Stirling |
| DA2018/00032 | 23/01/2018         | Council                                | Highway          |

#### **LIBRARY STATISTICS DEC 2018/JAN2019**


|               | December     | December     |
|---------------|--------------|--------------|
|               | 2018         | 2017         |
| Loans         | 14,608       | 14,424       |
| New Borrowers | 256          | 230          |
|               | January 2019 | January 2020 |
| Loans         | 20,416       | 19,339       |
| New Borrowers | 485          | 464          |



# **Ordinary Council Meeting**

8.6.1 – Compliance Audit Return 2018

Department of Local Government, Sport and Cultural Industries - Compliance Audit Return




#### Peppermint Grove - Compliance Audit Return 2018

#### **Certified Copy of Return**

Please submit a signed copy to the Director General of the Department of Local Government, Sport and Cultural Industries together with a copy of section of relevant minutes.

| No | Reference                         | Question   | Response | Comments | Respondent    |
|----|-----------------------------------|--|----------|----------|---------------|
| i  | s3.59(2)(a)(b)(c)<br>F&G Reg 7,9  | Has the local government prepared a business plan for each major trading undertaking in 2018.  | N/A      |          | Paul Rawlings |
| 2  | s3.59(2)(a)(b)(c)<br>F&G Reg 7,10 | Has the local government prepared a business plan for each major land transaction that was not exempt in 2018.   | N/A      |          | Paul Rawlings |
| 3  | s3.59(2)(a)(b)(c)<br>F&G Reg 7,10 | Has the local government prepared a business plan before entering into each land transaction that was preparatory to entry into a major land transaction in 2018.            | N/A      |          | Paul Rawlings |
| 4  | s3.59(4)                          | Has the local government given<br>Statewide public notice of each<br>proposal to commence a major trading<br>undertaking or enter into a major land<br>transaction for 2018. | N/A      |          | Paul Rawlings |
| 5  | s3.59(5)                          | Did the Council, during 2018, resolve to proceed with each major land transaction or trading undertaking by absolute majority.   | N/A      |          | Paul Rawlings |

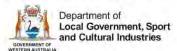
Department of Local Government, Sport and Cultural Industries - Compliance Audit Return




| No | Reference                      | Question  | Response | Comments   | Respondent    |
|----|--------------------------------|---|----------|--|---------------|
| 1  | s5.16, 5.17, 5.18              | Were all delegations to committees resolved by absolute majority.   | N/A      |  | Paul Rawlings |
| 2  | s5.16, 5.17, 5.18              | Were all delegations to committees in writing.  | N/A      |  | Paul Rawlings |
| 3  | s5.16, 5.17, 5.18              | Were all delegations to committees within the limits specified in section 5.17.   | N/A      |  | Paul Rawlings |
| 4  | s5.16, 5.17, 5.18              | Were all delegations to committees recorded in a register of delegations.   | N/A      |  | Paul Rawlings |
| 5  | s5.18                          | Has Council reviewed delegations to its committees in the 2017/2018 financial year.   | N/A      |  | Paul Rawlings |
| 6  | s5.42(1),5.43<br>Admin Reg 18G | Did the powers and duties of the<br>Council delegated to the CEO exclude<br>those as listed in section 5.43 of the<br>Act.                            | Yes      |  | Paul Rawlings |
| 7  | s5.42(1)(2) Admin<br>Reg 18G   | Were all delegations to the CEO resolved by an absolute majority.   | Yes      |  | Paul Rawlings |
| 8  | s5.42(1)(2) Admin<br>Reg 18G   | Were all delegations to the CEO in writing.   | Yes      |  | Paul Rawlings |
| 9  | s5.44(2)                       | Were all delegations by the CEO to any employee in writing.   | Yes      |  | Paul Rawlings |
| 10 | s5.45(1)(b)                    | Were all decisions by the Council to amend or revoke a delegation made by absolute majority.  | N/A      |  | Paul Rawlings |
| 11 | s5.46(1)                       | Has the CEO kept a register of all delegations made under the Act to him and to other employees.  | Yes      |  | Paul Rawlings |
| 12 | s5.46(2)                       | Were all delegations made under<br>Division 4 of Part 5 of the Act reviewed<br>by the delegator at least once during<br>the 2017/2018 financial year. | No       | Review of delegations to<br>be undertaken in the<br>first half of 2019 | Paul Rawlings |
| 13 | s5.46(3) Admin<br>Reg 19       | Did all persons exercising a delegated<br>power or duty under the Act keep, on<br>all occasions, a written record as<br>required.                     | Yes      |  | Paul Rawlings |

| Disclosure of Interest |           |   |          |          |               |  |
|------------------------|-----------|---|----------|----------|---------------|--|
| No                     | Reference | Question  | Response | Comments | Respondent    |  |
| Ĭ                      | s5.67     | If a member disclosed an interest, did he/she ensure that they did not remain present to participate in any discussion or decision-making procedure relating to the matter in which the interest was disclosed (not including participation approvals granted under s5.68). | Yes      |          | Paul Rawlings |  |
| 2                      | s5.68(2)  | Were all decisions made under section 5.68(1), and the extent of participation allowed, recorded in the minutes of Council and Committee meetings.  | Yes      |          | Paul Rawlings |  |

2 of 11



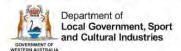
| No | Reference  | Question  | Response | Comments   | Respondent    |
|----|--|---|----------|--|---------------|
| 3  | s5.73  | Were disclosures under section 5.65 or 5.70 recorded in the minutes of the meeting at which the disclosure was made.  | Yes      |  | Paul Rawlings |
| 4  | s5.75(1) Admin<br>Reg 22 Form 2                      | Was a primary return lodged by all<br>newly elected members within three<br>months of their start day.  | Yes      |  | Paul Rawlings |
| 5  | s5.75(1) Admin<br>Reg 22 Form 2                      | Was a primary return lodged by all newly designated employees within three months of their start day.   | No       | Due to several senior staff changes in 2018 one designated employee was not required to lodge a primary return within three months of commencement. This was rectified shortly thereafter when discovered. | Paul Rawlings |
| 6  | s5.76(1) Admin<br>Reg 23 Form 3                      | Was an annual return lodged by all continuing elected members by 31 August 2018.  | Yes      |  | Paul Rawlings |
| 7  | s5.76(1) Admin<br>Reg 23 Form 3                      | Was an annual return lodged by all designated employees by 31 August 2018.  | Yes      |  | Paul Rawlings |
| 8  | s5.77  | On receipt of a primary or annual return, did the CEO, (or the Mayor/ President in the case of the CEO's return) on all occasions, give written acknowledgment of having received the return.   | Yes      |  | Paul Rawlings |
| 9  | s5.88(1)(2) Admin<br>Reg 28                          | Did the CEO keep a register of financial interests which contained the returns lodged under section 5.75 and 5.76   | Yes      |  | Paul Rawlings |
| 10 | s5.88(1)(2) Admin<br>Reg 28                          | Did the CEO keep a register of financial interests which contained a record of disclosures made under sections 5.65, 5.70 and 5.71, in the form prescribed in Administration Regulation 28.   | Yes      |  | Paul Rawlings |
| 11 | s5.88 (3)  | Has the CEO removed all returns from<br>the register when a person ceased to<br>be a person required to lodge a return<br>under section 5.75 or 5.76.   | Yes      |  | Paul Rawlings |
| 12 | s5.88(4)   | Have all returns lodged under section 5.75 or 5.76 and removed from the register, been kept for a period of at least five years, after the person who lodged the return ceased to be a council member or designated employee.   | Yes      |  | Paul Rawlings |
| 13 | s5.103 Admin Reg<br>34C & Rules of<br>Conduct Reg 11 | Where an elected member or an employee disclosed an interest in a matter discussed at a Council or committee meeting where there was a reasonable belief that the impartiality of the person having the interest would be adversely affected, was it recorded in the minutes. | Yes      |  | Paul Rawlings |



| No | Reference                  | Question  | Response | Comments | Respondent    |
|----|----------------------------|---|----------|----------|---------------|
| 14 | s5.70(2)                   | Where an employee had an interest in any matter in respect of which the employee provided advice or a report directly to the Council or a Committee, did that person disclose the nature of that interest when giving the advice or report. | N/A      |          | Paul Rawlings |
| 15 | s5.70(3)                   | Where an employee disclosed an interest under s5.70(2), did that person also disclose the extent of that interest when required to do so by the Council or a Committee.   | N/A      |          | Paul Rawlings |
| 16 | s5.103(3) Admin<br>Reg 34B | Has the CEO kept a register of all notifiable gifts received by Council members and employees.  | Yes      |          | Paul Rawlings |

| No | Reference | Question  | Response | Comments | Respondent    |
|----|-----------|---|----------|----------|---------------|
| 1  | s3.58(3)  | Was local public notice given prior to disposal for any property not disposed of by public auction or tender (except where excluded by Section 3.58(5)).  | N/A      |          | Paul Rawlings |
| 2  | s3.58(4)  | Where the local government disposed of property under section 3.58(3), did it provide details, as prescribed by section 3.58(4), in the required local public notice for each disposal of property. | N/A      |          | Paul Rawlings |


| No | Reference    | Question  | Response | Comments | Respondent    |
|----|--------------|---|----------|----------|---------------|
| 1  | s7,1A        | Has the local government established an audit committee and appointed members by absolute majority in accordance with section 7.1A of the Act.          | Yes      |          | Paul Rawlings |
| 2  | s7.1B        | Where a local government determined to delegate to its audit committee any powers or duties under Part 7 of the Act, did it do so by absolute majority. | N/A      |          | Paul Rawlings |
| 3  | s7.3         | Was the person(s) appointed by the local government to be its auditor, a registered company auditor.  | Yes      |          | Paul Rawlings |
| 4  | s7.3, 7.6(3) | Was the person or persons appointed by the local government to be its auditor, appointed by an absolute majority decision of Council.                   | Yes      |          | Paul Rawlings |
| 5  | Audit Reg 10 | Was the Auditor's report for the financial year ended 30 June 2018 received by the local government within 30 days of completion of the audit.          | Yes      |          | Paul Rawlings |




| No | Reference    | Question   | Response | Comments | Respondent    |
|----|--------------|--|----------|----------|---------------|
| 6  | s7.9(1)      | Was the Auditor's report for the financial year ended 30 June 2018 received by the local government by 31 December 2018.   | Yes      |          | Paul Rawlings |
| 7  | S7.12A(3)    | Where the local government determined that matters raised in the auditor's report prepared under \$7.9 (1) of the Act required action to be taken by the local government, was that action undertaken.   | Yes      |          | Paul Rawlings |
| 8  | S7.12A (4)   | Where the local government determined that matters raised in the auditor's report (prepared under s7.9 (1) of the Act) required action to be taken by the local government, was a report prepared on any actions undertaken.   | N/A      |          | Paul Rawlings |
| 9  | S7.12A (4)   | Where the local government determined that matters raised in the auditor's report (prepared under s7.9 (1) of the Act) required action to be taken by the local government, was a copy of the report forwarded to the Minister by the end of the financial year or 6 months after the last report prepared under s7.9 was received by the local government whichever was the latest in time. | N/A      |          | Paul Rawlings |
| 10 | Audit Reg 7  | Did the agreement between the local government and its auditor include the objectives of the audit.  | Yes      |          | Paul Rawlings |
| 11 | Audit Reg 7  | Did the agreement between the local government and its auditor include the scope of the audit.   | Yes      |          | Paul Rawlings |
| 12 | Audit Reg 7  | Did the agreement between the local government and its auditor include a plan for the audit.   | Yes      |          | Paul Rawlings |
| 13 | Audit Reg 7  | Did the agreement between the local government and its auditor include details of the remuneration and expenses to be paid to the auditor.   | Yes      |          | Paul Rawlings |
| 14 | Audit Reg 7  | Did the agreement between the local government and its auditor include the method to be used by the local government to communicate with, and supply information to, the auditor.  | Yes      |          | Paul Rawlings |
| 15 | Audit Reg 17 | Has the CEO reviewed the appropriateness and effectiveness of the local government's systems and procedures in accordance with regulation 17 of the Local Government (Audit) Regulations 1996.   | Yes      |          | Paul Rawlings |
| 16 | Audit Reg 17 | If the CEO has not undertaken a review in accordance with regulation 17 of the Local Government (Audit) Regulations 1996, is a review proposed and when.   | N/A      |          | Paul Rawlings |



| No | Reference                   | Question  | Response | Comments | Respondent    |
|----|-----------------------------|---|----------|----------|---------------|
| 1  | s5.56 Admin Reg<br>19DA (6) | Has the local government adopted a<br>Corporate Business Plan. If Yes, please<br>provide adoption date of the most<br>recent Plan in Comments. This<br>question is optional, answer N/A if you<br>choose not to respond.  | N/A      |          | Paul Rawlings |
| 2  | s5.56 Admin Reg<br>19DA (6) | Has the local government adopted a modification to the most recent Corporate Business Plan. If Yes, please provide adoption date in Comments. This question is optional, answer N/A if you choose not to respond.   | N/A      |          | Paul Rawlings |
| 3  | s5.56 Admin Reg<br>19C (7)  | Has the local government adopted a Strategic Community Plan. If Yes, please provide adoption date of the most recent Plan in Comments. This question is optional, answer N/A if you choose not to respond.  | N/A      |          | Paul Rawlings |
| 4  | s5.56 Admin Reg<br>19C (7)  | Has the local government adopted a modification to the most recent Strategic Community Plan. If Yes, please provide adoption date in Comments. This question is optional, answer N/A if you choose not to respond.  | N/A      |          | Paul Rawlings |
| 5  | S5.56                       | Has the local government adopted an Asset Management Plan. If Yes, in Comments please provide date of the most recent Plan, plus if adopted or endorsed by Council the date of adoption or endorsement. This question is optional, answer N/A if you choose not to respond.   | N/A      |          | Paul Rawlings |
| 6  | S5.56                       | Has the local government adopted a Long Term Financial Plan. If Yes, in Comments please provide date of the most recent Plan, plus if adopted or endorsed by Council the date of adoption or endorsement. This question is optional, answer N/A if you choose not to respond. | N/A      |          | Paul Rawlings |
| 7  | S5.56                       | Has the local government adopted a Workforce Plan. If Yes, in Comments please provide date of the most recent Plan plus if adopted or endorsed by Council the date of adoption or endorsement. This question is optional, answer N/A if you choose not to respond.            | N/A      |          | Paul Rawlings |




| No | Reference                           | Question  | Response | Comments | Respondent    |
|----|-------------------------------------|---|----------|----------|---------------|
| 1  | Admin Reg 18C                       | Did the local government approve the process to be used for the selection and appointment of the CEO before the position of CEO was advertised.                       | Yes      |          | Paul Rawlings |
| 2  | s5.36(4) s5.37(3),<br>Admin Reg 18A | Were all vacancies for the position of CEO and other designated senior employees advertised and did the advertising comply with s.5.36(4), 5.37(3) and Admin Reg 18A. | Yes      |          | Paul Rawlings |
| 3  | Admin Reg 18F                       | Was the remuneration and other benefits paid to a CEO on appointment the same remuneration and benefits advertised for the position of CEO under section 5.36(4).     | Yes      |          | Paul Rawlings |
| 4  | Admin Regs 18E                      | Did the local government ensure checks were carried out to confirm that the information in an application for employment was true (applicable to CEO only).           | Yes      |          | Paul Rawlings |
| 5  | s5.37(2)                            | Did the CEO inform council of each proposal to employ or dismiss a designated senior employee.  | N/A      |          | Paul Rawlings |

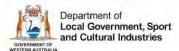


| No | Reference    | Question  | Response | Comments | Respondent    |
|----|--------------|---|----------|----------|---------------|
| 1  | s5.120       | Where the CEO is not the complaints officer, has the local government designated a senior employee, as defined under s5.37, to be its complaints officer.                       | Yes      |          | Paul Rawlings |
| 2  | s5.121(1)    | Has the complaints officer for the local government maintained a register of complaints which records all complaints that result in action under s5.110(6)(b) or (c).           | Yes      |          | Paul Rawlings |
| 3  | s5.121(2)(a) | Does the complaints register maintained by the complaints officer include provision for recording of the name of the council member about whom the complaint is made.           | Yes      |          | Paul Rawlings |
| 4  | s5.121(2)(b) | Does the complaints register maintained by the complaints officer include provision for recording the name of the person who makes the complaint.                               | Yes      |          | Paul Rawlings |
| 5  | s5.121(2)(c) | Does the complaints register maintained by the complaints officer include provision for recording a description of the minor breach that the standards panel finds has occured. | Yes      |          | Paul Rawlings |
| 6  | s5.121(2)(d) | Does the complaints register maintained by the complaints officer include the provision to record details of the action taken under s5.110(6)(b) or (c).                        | Yes      |          | Paul Rawlings |


| No | Reference           | Question   | Response | Comments | Respondent    |
|----|---------------------|--|----------|----------|---------------|
| i  | s3.57 F&G Reg 11    | Did the local government invite tenders on all occasions (before entering into contracts for the supply of goods or services) where the consideration under the contract was, or was expected to be, worth more than the consideration stated in Regulation 11(1) of the Local Government (Functions & General) Regulations (Subject to Functions and General Regulation 11(2)). | Yes      |          | Paul Rawlings |
| 2  | F&G Reg 12          | Did the local government comply with F&G Reg 12 when deciding to enter into multiple contracts rather than inviting tenders for a single contract.   | N/A      |          | Paul Rawlings |
| 3  | F&G Reg 14(1) & (3) | Did the local government invite tenders via Statewide public notice.   | Yes      |          | Paul Rawlings |
| 4  | F&G Reg 14 & 15     | Did the local government's advertising and tender documentation comply with F&G Regs 14, 15 & 16.  | Yes      |          | Paul Rawlings |



| No | Reference                 | Question  | Response | Comments | Respondent    |
|----|---------------------------|---|----------|----------|---------------|
| 5  | F&G Reg 14(5)             | If the local government sought to vary the information supplied to tenderers, was every reasonable step taken to give each person who sought copies of the tender documents or each acceptable tenderer, notice of the variation. | N/A      |          | Paul Rawlings |
| 6  | F&G Reg 16                | Did the local government's procedure<br>for receiving and opening tenders<br>comply with the requirements of F&G<br>Reg 16.   | Yes      |          | Paul Rawlings |
| 7  | F&G Reg 18(1)             | Did the local government reject the tenders that were not submitted at the place, and within the time specified in the invitation to tender.  | N/A      |          | Paul Rawlings |
| 8  | F&G Reg 18 (4)            | In relation to the tenders that were not rejected, did the local government assess which tender to accept and which tender was most advantageous to the local government to accept, by means of written evaluation criteria.      | Yes      |          | Paul Rawlings |
| 9  | F&G Reg 17                | Did the information recorded in the local government's tender register comply with the requirements of F&G Reg 17.  | Yes      |          | Paul Rawlings |
| 10 | F&G Reg 19                | Was each tenderer sent written notice advising particulars of the successful tender or advising that no tender was accepted.  | Yes      |          | Paul Rawlings |
| 11 | F&G Reg 21 & 22           | Did the local governments's advertising<br>and expression of interest<br>documentation comply with the<br>requirements of F&G Regs 21 and 22.   | N/A      |          | Paul Rawlings |
| 12 | F&G Reg 23(1)             | Did the local government reject the expressions of interest that were not submitted at the place and within the time specified in the notice.   | N/A      |          | Paul Rawlings |
| 13 | F&G Reg 23(4)             | After the local government considered expressions of interest, did the CEO list each person considered capable of satisfactorily supplying goods or services.   | N/A      |          | Paul Rawlings |
| 14 | F&G Reg 24                | Was each person who submitted an expression of interest, given a notice in writing in accordance with Functions & General Regulation 24.  | N/A      |          | Paul Rawlings |
| 15 | F&G Reg 24AD(2)           | Did the local government invite applicants for a panel of pre-qualified suppliers via Statewide public notice.  | N/A      |          | Paul Rawlings |
| 16 | F&G Reg 24AD(4)<br>& 24AE | Did the local government's advertising<br>and panel documentation comply with<br>F&G Regs 24AD(4) & 24AE.   | N/A      |          | Paul Rawlings |



| No | Reference       | Question  | Response | Comments | Respondent    |
|----|-----------------|---|----------|----------|---------------|
| 17 | F&G Reg 24AF    | Did the local government's procedure for receiving and opening applications to join a panel of pre-qualified suppliers comply with the requirements of F&G Reg 16 as if the reference in that regulation to a tender were a reference to a panel application.   | N/A      |          | Paul Rawlings |
| 18 | F&G Reg 24AD(6) | If the local government to sought to vary the information supplied to the panel, was every reasonable step taken to give each person who sought detailed information about the proposed panel or each person who submitted an application, notice of the variation.                                   | N/A      |          | Paul Rawlings |
| 19 | F&G Reg 24AH(1) | Did the local government reject the applications to join a panel of pre-<br>qualified suppliers that were not<br>submitted at the place, and within the<br>time specified in the invitation for<br>applications.  | N/A      |          | Paul Rawlings |
| 20 | F&G Reg 24AH(3) | In relation to the applications that were not rejected, did the local government assess which application (s) to accept and which application(s) were most advantageous to the local government to accept, by means of written evaluation criteria.   | N/A      |          | Paul Rawlings |
| 21 | F&G Reg 24AG    | Did the information recorded in the local government's tender register about panels of pre-qualified suppliers, comply with the requirements of F&G Reg 24AG.   | N/A      |          | Paul Rawlings |
| 22 | F&G Reg 24AI    | Did the local government send each person who submitted an application, written notice advising if the person's application was accepted and they are to be part of a panel of pre-qualified suppliers, or, that the application was not accepted.  | N/A      |          | Paul Rawlings |
| 23 | F&G Reg 24E     | Where the local government gave a regional price preference in relation to a tender process, did the local government comply with the requirements of F&G Reg 24E in relation to the preparation of a regional price preference policy (only if a policy had not been previously adopted by Council). | N/A      |          | Paul Rawlings |
| 24 | F&G Reg 24F     | Did the local government comply with<br>the requirements of F&G Reg 24F in<br>relation to an adopted regional price<br>preference policy.   | N/A      |          | Paul Rawlings |
| 25 | F&G Reg 11A     | Does the local government have a current purchasing policy in relation to contracts for other persons to supply goods or services where the consideration under the contract is, or is expected to be, \$150,000 or less.   | Yes      |          | Paul Rawlings |



| I certify this Compliance Audit return has been adopted by Co | uncil at its meeting on      |
|---|------------------------------|
|   |                              |
|   |                              |
|   |                              |
| Signed Mayor / President Pennermint Grove                     | Signed CEO, Pennermint Grove |